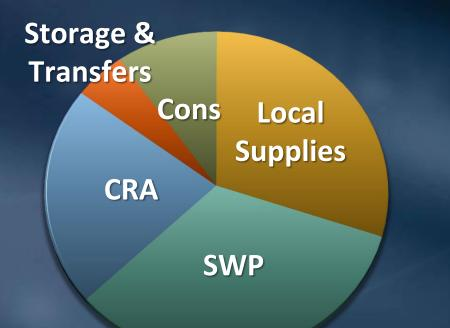
# Securing Reliable Water Supplies for California Richard Atwater, So. Calif. Water Comm.

# Metropolitan Water District of Southern California

Serves 6 counties, 19 million people
Growth: 200,000 people/yr
\$800 billion economy
50% of region's water supply

# **Diversification of Water Portfolio**



Storage & Cons Transfers

**CRA** 

Local SWP Supplies

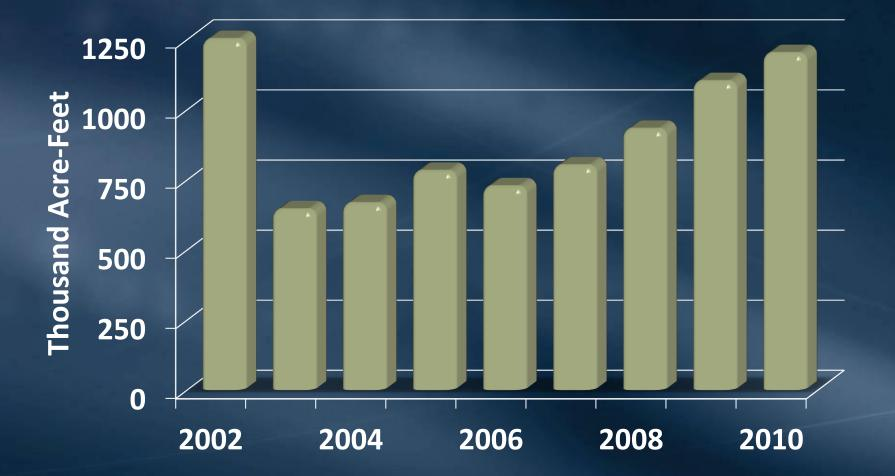
#### Early 1990's

Heavy dependence on imported supply and SWP Diversions

#### **Current Strategy**

Emphasis on Conservation, Local Supplies, and Storage & Transfers

## **Colorado River Aqueduct** Annual Deliveries to Metropolitan



# **SWP System**

Lake Oroville

**Banks Pumping Plant** 

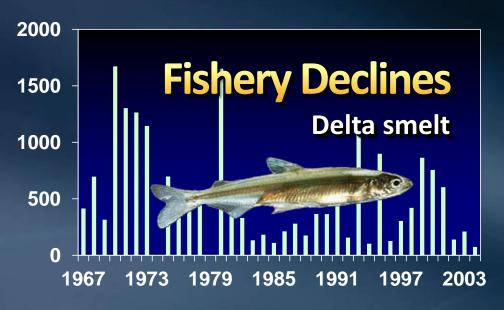
San Luis Reservoir

**California Aqueduct** 

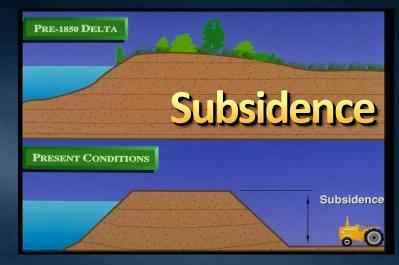
#### **Terminal Reservoirs**



# Key Delta Risks









# Bay-Delta Conservation Plan Overview

BAY DELTA CONSERVATION PLAN

EIR/EIS Scoping Meeting April & May 2008



Bay-Delta Conservation Plan

Multi-species approach to endangered species protection

Includes habitat conservation, conveyance improvements, other invasive species, toxics control

# 6.5 Magnitude Earthquake causing 20-island failure

### RMA Salinity Wodeling

05 Jul 2002 0000

(umh<del>os</del>/cm 400

1 – 7 days:

5000


# Key Water Challenges

### Supply Reliability

Water

Quality

### **Bay Delta**



Management

### Colorado River



### Climate Change

#### Infrastructure



# **Partnered Local Supplies**

Recycling

Groundwater Recovery & Conjunctive Use



### Family of Southern California Water Agencies

REVERSE

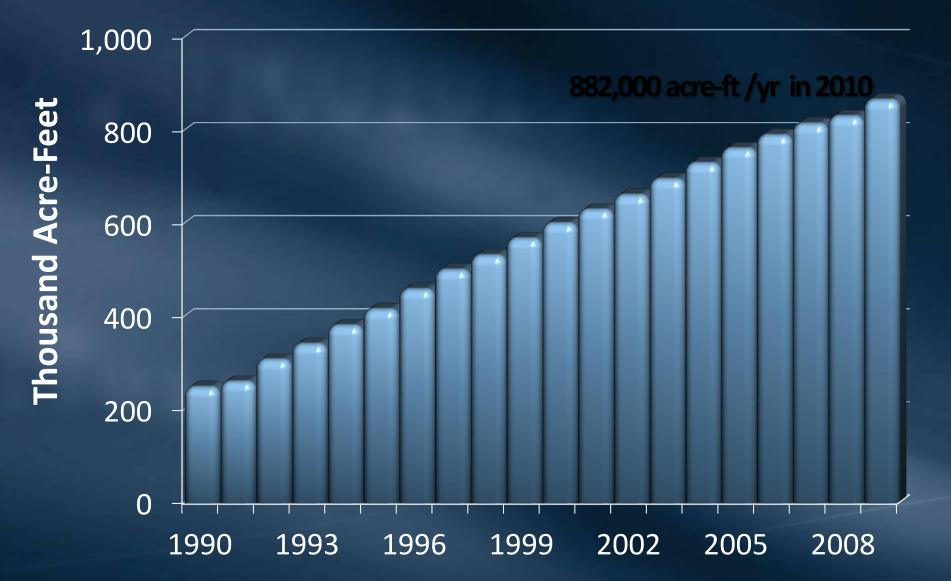
#### Desalination

Conservation

### Water Resources Options

Water Use Efficiency	<ul> <li>20% by 2020 Retail Compliance</li> <li>Conservation</li> <li>Recycled Water ( 3 x current use= 1 MAF)</li> </ul>	
Local Resources	<ul> <li>Groundwater (1 MAF of storage)</li> <li>Seawater Desalination (150,000 AF by 2030)</li> <li>Stormwater (500,000 AF by 2030)</li> </ul>	
SWP	Delta Improvements	
CRA	<ul> <li>Develop Dry-Year Supply Programs</li> </ul>	

## **Total Conservation**



# Investment in Local Water Projects

10

ထု

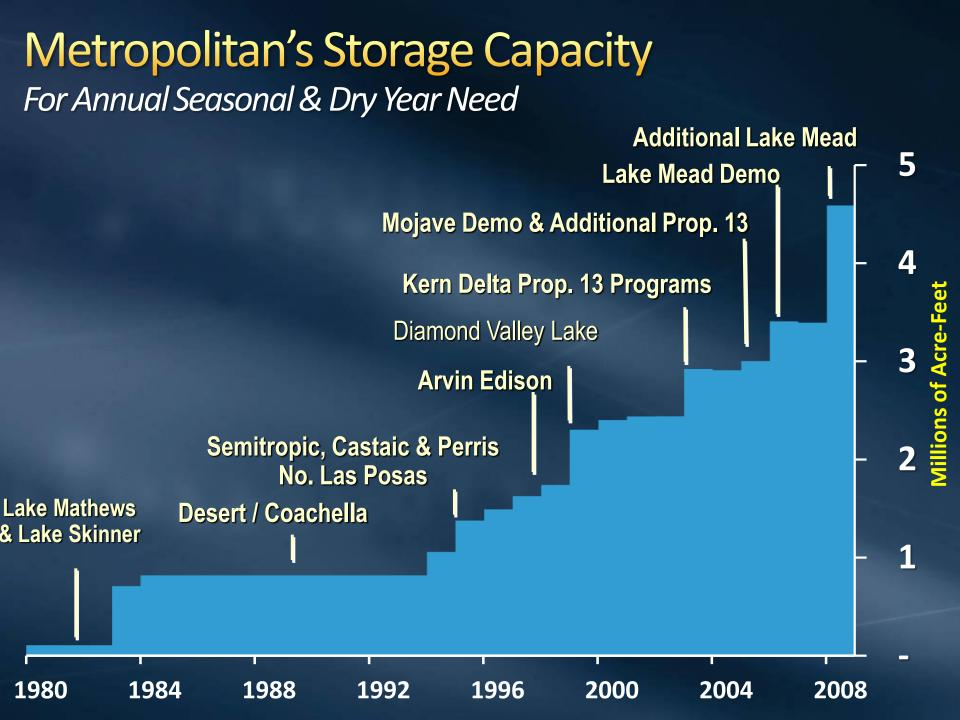
 $\bigcirc$ 

 $\bigcirc$ 

ന

### Invested \$338 million through 2009/10

Program	Number of Projects	Deliveries to Date (AF)
Recycling	62	1,330,000
Groundwater Recovery	22	515,000
Desalination	3 Contracts	-



# **Planning For Uncertainty**











### www.bewaterwise.com