FY19/20 CENTRALLY PAID DIRECT & INDIRECT COST

| | | | | | | Enterprise F | Programs | | | |
|---------------------|----------------|--------------|--|--------------------|--------------------|-----------------------------|----------------------------|--------------------------|----------------------------------|-----------------|
| Account Name | Agency Code | Campus Total | Professional and Continuing Education Program | Housing Program | Parking Program | Health Center Facilities | Auxiliary Organizations | Student Union Program | Student Recreation Complex | TF - Misc Trust |
| Chancellor's Office | 6620 | 139,657 | 41,736 | - | 23,252 | - | - | - | - | 74,669 |
| Bakersfield | 6650 | 350,360 | 127,577 | 97,614 | 81,683 | 17,869 | - | 21,663 | - | 3,955 |
| San Bernardino | 6660 | 775,680 | 357,012 | 219,183 | 136,562 | 18,573 | - | 21,903 | - | 22,447 |
| Stanislaus | 6670 | 514,352 | 210,757 | 109,651 | 46,144 | 17,869 | 17,869 | 23,783 | 54,242 | 34,038 |
| Chico | 6680 | 597,075 | 157,836 | 341,816 | 33,459 | 17,869 | 17,869 | 25,294 | - | 2,932 |
| Dominguez Hills | 6690 | 870,174 | 544,391 | 129,452 | 96,048 | 17,869 | - | 21,612 | - | 60,802 |
| Fresno | 6700 | 413,537 | 239,069 | - | 108,620 | 17,869 | 17,869 | 23,898 | - | 6,212 |
| Fullerton | 6710 | 1,359,133 | 670,532 | 255,932 | 198,148 | 45,948 | 45,948 | 53,966 | - | 88,659 |
| East Bay | 6720 | 769,520 | 434,105 | 136,164 | 77,395 | 17,869 | 17,869 | 71,082 | - | 15,037 |
| Humboldt | 6730 | 527,822 | 170,905 | 265,504 | 31,534 | 17,869 | - | 20,661 | - | 21,349 |
| Long Beach | 6740 | 1,530,986 | 763,393 | 348,375 | 184,403 | 45,948 | 91,896 | 57,228 | - | 39,743 |
| Los Angeles | 6750 | 881,892 | 503,220 | 172,229 | 139,452 | 17,869 | 17,869 | 22,312 | - | 8,942 |
| Maritime Academy | 6752 | 189,427 | 40,133 | 146,426 | 2,868 | - | - | - | - | - |
| Monterey Bay | 6756 | 428,576 | 338,965 | - | 59,548 | - | 17,869 | 11,140 | - | 1,054 |
| Northridge | 6760 | 1,762,736 | 856,695 | 431,975 | 257,200 | 45,948 | 45,948 | 56,503 | - | 68,467 |
| Pomona | 6770 | 829,795 | 219,347 | 303,898 | 144,286 | 45,948 | 45,948 | 57,452 | - | 12,917 |
| Sacramento | 6780 | 1,716,447 | 999,672 | 317,631 | 193,706 | 45,948 | 91,896 | 59,627 | - | 7,967 |
| San Diego | 6790 | 1,141,044 | 387,257 | 451,890 | 99,461 | 47,473 | 91,896 | 63,067 | - | - |
| San Francisco | 6800 | 2,007,935 | 661,974 | 727,086 | 105,091 | 45,948 | - | 172,331 | - | 295,504 |
| San Jose | 6810 | 2,253,418 | 1,347,785 | 398,855 | 146,414 | 47,948 | | 62,999 | - | 249,417 |
| San Luis Obispo | 6820 | 1,792,626 | 316,580 | 1,015,960 | 168,717 | 45,948 | | 57,442 | - | 187,978 |
| Sonoma | 6830 | 1,199,392 | 297,962 | 217,420 | 79,582 | 45,948 | | 109,921 | - | 448,558 |
| San Marcos | 6840 | 1,459,834 | 1,154,643 | - | 133,489 | 18,523 | 17,869 | 116,392 | - | 18,918 |
| Channel Islands | 6850 | 658,420 | 253,841 | 212,453 | 61,925 | 17,869 | 17,869 | 21,218 | - | 73,245 |
| | | 24,169,839 | 11,095,386 | 6,299,513 | 2,608,986 | 660,923 | 556,484 | 1,151,495 | 54,242 | 1,742,810 |

THE CALIFORNIA STATE UNIVERSITY PROFESSIONAL AND CONTINUING EDUCATION PROGRAM 2019/20 Centrally Paid <u>Indirect</u> Costs ⁽¹⁾

| | Chancellor's Office Overhead Costs | Dental Benefits for Retired Annuitants ⁽³⁾ | Health Benefits for Retired Annuitants ⁽³⁾ | Department of Finance Admin Costs ⁽³⁾ | Total Indirect Cost Allocation | Quarterly Transfer Amount ⁽¹⁾ |
|--------------------------------------|--|---|---|--|-----------------------------------|--|
| Bakersfield | 16,434 | 5,275 | 91,682 | 14,186 | 127,577 | 31,894.25 |
| Channel Islands | 28,198 | 10,709 | 186,133 | 28,801 | 253,841 | 63,460.25 |
| Chico | 21,838 | 6,454 | 112,185 | 17,359 | 157,836 | 39,459.00 |
| Dominguez Hills | 62,837 | 22,854 | 397,234 | 61,466 | 544,391 | 136,097.75 |
| East Bay | 101,132 | 15,802 | 274,670 | 42,501 | 434,105 | 108,526.25 |
| Fresno | 33,036 | 9,778 | 169,957 | 26,298 | 239,069 | 59,767.25 |
| Fullerton | 98,874 | 27,130 | 471,561 | 72,967 | 670,532 | 167,633.00 |
| Humboldt | 19,294 | 7,195 | 125,064 | 19,352 | 170,905 | 42,726.25 |
| Long Beach | 107,478 | 31,063 | 539,932 | 83,546 | 762,019 | 190,504.75 |
| Los Angeles | 65,951 | 20,752 | 360,704 | 55,813 | 503,220 | 125,805.00 |
| Maritime Academy | 6,332 | 1,604 | 27,883 | 4,314 | 40,133 | 10,033.25 |
| Monterey Bay | 48,414 | 13,789 | 239,676 | 37,086 | 338,965 | 84,741.25 |
| Northridge | 135,982 | 34,204 | 594,517 | 91,992 | 856,695 | 214,173.75 |
| Pomona | 56,637 | 7,722 | 134,220 | 20,768 | 219,347 | 54,836.75 |
| Sacramento | 122,515 | 41,628 | 723,568 | 111,961 | 999,672 | 249,918.00 |
| San Bernardino | 69,175 | 13,619 | 236,719 | 36,629 | 356,142 | 89,035.50 |
| San Diego | 91,012 | 14,031 | 243,875 | 37,736 | 386,654 | 96,663.50 |
| San Francisco | 55,147 | 28,799 | 500,572 | 77,456 | 661,974 | 165,493.50 |
| San Jose | 130,560 | 57,767 | 1,004,091 | 155,367 | 1,347,785 | 336,946.25 |
| San Luis Obispo | 41,923 | 13,035 | 226,565 | 35,057 | 316,580 | 79,145.00 |
| San Marcos | 129,600 | 48,647 | 845,559 | 130,837 | 1,154,643 | 288,660.75 |
| Sonoma | 34,270 | 12,514 | 217,520 | 33,658 | 297,962 | 74,490.50 |
| Stanislaus | 38,474 | 8,176 | 142,117 | 21,990 | 210,757 | 52,689.25 |
| Chancellor's Office | - | 1,981 | 34,428 | 5,327 | 41,736 | 10,434.00 |
| Total | 1,515,113 | 454,528 | 7,900,432 | 1,222,467 | 11,092,540 | 2,773,135.00 |
| CSU Fund | 441 | 441 | 441 | 441 | | |
| CAMPUS ENTRIES (FIRMS): | | | _ | _ | | _ |
| DEBIT OBJECT CODE | 660025 | 603091 | 603092 | 612001 | | |
| CREDIT OBJECT CODE | 101100 | 101100 | 101100 | 101100 | | |
|)R'S OFFICE ENTRIES (FIRMS) : | | | | | | |
| DEBIT OBJECT CODE | 101100 | 101100 | 101100 | 101100 | | |

(1) <u>Transfers</u> to occur about July, October, January, and April.

CREDIT OBJECT CODE

(2) The indirect costs are passed down to campuses through Cash Posting Orders.

580194

(3) Benefit Costs for Retired Annuitants are passed on to campuses based on where retirement expenses were recorded two fiscal years ago.

(4) Accounting process contact: Silvia Aguilar at (562) 951-4616

(5) <u>Centrally paid direct costs</u>, which mainly consists of debt service, transfer dates are different (semi-annual) and are in a separate attachment.

107090

107090

107090

THE CALIFORNIA STATE UNIVERSITY **HOUSING PROGRAM** 2019/20 Centrally Paid Indirect Costs (1)

| | | | Dental Benefits for H Retired Annuitants F | | Department of Finance Admin Costs | Total Indirect Cost Allocation | Quarterly Transfer Amount ⁽¹⁾ |
|---------------------|---|------------------|---|------------------|---|-----------------------------------|--|
| Bakersfield | | 11,956 | 4,085 | 71,000 | 5,913 | 92,954 | 23,238.50 |
| Channel Islands | | 11,956 | 10,011 | 174,016 | 5,913 | 201,896 | 50,474.00 |
| Chico | | 11,956 | 17,270 | 300,181 | 5,913 | 335,320 | 83,830.00 |
| Dominguez Hills | | 11,956 | 5,715 | 99,336 | 5,913 | 122,920 | 30,730.00 |
| East Bay | | 11,956 | 6,045 | 105,068 | 5,913 | 128,982 | 32,245.50 |
| Fresno | (8) | - | - | - | - | - | - |
| Fullerton | | 30,743 | 10,277 | 178,628 | 15,205 | 234,853 | 58,713.25 |
| Humboldt | | 11,956 | 13,159 | 228,726 | 5,913 | 259,754 | 64,938.50 |
| Long Beach | | 30,743 | 15,977 | 277,713 | 15,205 | 339,638 | 84,909.50 |
| Los Angeles | | 11,956 | 7,289 | 126,693 | 5,913 | 151,851 | 37,962.75 |
| Maritime Academy | | 11,956 | 6,697 | 116,401 | 5,913 | 140,967 | 35,241.75 |
| Monterey Bay | (8) | - | - | - | - | - | - |
| Northridge | | 30,743 | 20,486 | 356,074 | 15,205 | 422,508 | 105,627.00 |
| Pomona | | 30,743 | 12,811 | 222,681 | 15,205 | 281,440 | 70,360.00 |
| Sacramento | | 30,743 | 14,077 | 244,678 | 15,205 | 304,703 | 76,175.75 |
| San Bernardino | | 11,956 | 10,290 | 178,859 | 5,913 | 207,018 | 51,754.50 |
| San Diego | | 30,743 | 19,989 | 347,443 | 15,205 | 413,380 | 103,345.00 |
| San Francisco | | 30,743 | 35,957 | 624,992 | 15,205 | 706,897 | 176,724.25 |
| San Jose | | 30,743 | 17,438 | 303,110 | 15,205 | 366,496 | 91,624.00 |
| San Luis Obispo | | 30,743 | 50,394 | 875,930 | 15,205 | 972,272 | 243,068.00 |
| San Marcos | (8) | - | - | - | - | - | - |
| Sonoma | | 30,743 | 8,324 | 144,677 | 15,205 | 198,949 | 49,737.25 |
| Stanislaus | | 11,956 | 4,810 | 83,605 | 5,913 | 106,284 | 26,571.00 |
| Chancellor's Office | | - | - | - | - | - | - |
| Total | | 426,990 | 291,101 | 5,059,811 | 211,180 | 5,989,082 | 1,497,270.50 |
| CSU Fund | | 531 | 531 | 531 | 531 | | |
| CAMPUS ENTRIES (F | IRMS): | | | | | | |
| | DEBIT OBJECT CODE CREDIT OBJECT CODE | 660025 101100 | 603091 101100 | 603092 101100 | 612001 101100 | | |
| CHANCELLOR'S OFF | FICE ENTRIES (FIRMS): | | | | | | |
| | DEBIT OBJECT CODE | 101100 | 101100 | 101100 | 101100 | | |
| | CREDIT OBJECT CODE | 580194 | 107090 | 107090 | 107090 | | |

(1) Transfers to occur about July, October, January, and April.

(2) The indirect costs are passed down to campuses through Cash Posting Orders.

(3) Benefit Costs for Retired Annuitants are passed on to campuses based on where retirement expenses were recorded two fiscal years ago.

(4) Distribution of Admin State Pro Rata methodology : unchanged from prior years with campuses classified into two

groups, large and medium/small, based on prior year revenues for the enterprise programs. The ten campuses with higher revenue bases will be allocated two-thirds of the indirect pro rata charges. The medium/small campuses will be allocated the remaining one-third of the costs.

(5) Please note that the State pro rata and Chancellor's Office overhead costs will be charged to all enterprise funds.

Auxiliary Organizations that have debt, whether that debt is issued through the Systemwide Revenue Bond program

or through the auxiliary itself, will also be allocated a portion of the costs.

(6) Accounting process contact: Cindy Gong at (562) 951-4542

(7) Centrally paid direct costs, which mainly consists of debt service, transfer dates are different (semi-annual) and are in a separate attachment.

(8) The housing facilities at this campus are managed by an auxiliary organization. The charges related to these campuses can be found on Attachment 7.

THE CALIFORNIA STATE UNIVERSITY PARKING PROGRAM 2019/20 Centrally Paid <u>Indirect</u> Costs⁽¹⁾

| | Chancellor's Office Overhead Costs | Dental Benefits for Retired Annuitants (Parking Fees) | Dental Benefits for Retired Annuitants (Fines & Forfeitures) | Health Benefits for Retired Annuitants (Parking Fees) | Health Benefits for Retired Annuitants (Fines & Forfeitures) | Department of Finance Admin Costs | Total Indirect Cost Allocation | Quarterly Transfer Amount ⁽¹⁾ |
|--------------------------------------|--|--|--|--|--|---|-----------------------------------|--|
| Bakersfield | 11,956 | 3,198 | - | 55,586 | - | 5,913 | 76,653 | 19,163.25 |
| Channel Islands | 11,956 | 2,105 | - | 36,593 | - | 5,913 | 56,567 | 14,141.75 |
| Chico | 11,956 | 475 | - | 8,252 | - | 5,913 | 26,596 | 6,649.00 |
| Dominguez Hills | 11,956 | 3,332 | 119 | 57,911 | 2,073 | 5,913 | 81,304 | 20,326.00 |
| East Bay | 11,956 | 2,650 | - | 46,067 | - | 5,913 | 66,586 | 16,646.50 |
| Fresno | 11,956 | 4,523 | - | 78,610 | - | 5,913 | 101,002 | 25,250.50 |
| Fullerton | 30,743 | 6,497 | 371 | 112,924 | 6,452 | 15,205 | 172,192 | 43,048.00 |
| Humboldt | 11,956 | 339 | - | 5,894 | - | 5,913 | 24,102 | 6,025.50 |
| Long Beach | 30,743 | 3,972 | 1,689 | 69,035 | 29,356 | 15,205 | 150,000 | 37,500.00 |
| Los Angeles | 11,956 | 5,680 | 201 | 98,723 | 3,486 | 5,913 | 125,959 | 31,489.75 |
| Maritime Academy | - | - | - | - | - | - | - | - |
| Monterey Bay | 11,956 | 1,339 | 618 | 22,848 | 10,737 | 5,913 | 53,411 | 13,352.75 |
| Northridge | 30,743 | 8,173 | 2,230 | 142,057 | 38,766 | 15,205 | 237,174 | 59,293.50 |
| Pomona | 30,743 | 3,483 | 512 | 60,543 | 8,898 | 15,205 | 119,384 | 29,846.00 |
| Sacramento | 30,743 | 6,223 | 835 | 108,158 | 14,506 | 15,205 | 175,670 | 43,917.50 |
| San Bernardino | 11,956 | 5,104 | - | 88,713 | - | 5,913 | 111,686 | 27,921.50 |
| San Diego | 30,743 | 1,247 | - | 21,672 | - | 15,205 | 68,867 | 17,216.75 |
| San Francisco | 30,743 | 1,913 | 409 | 33,244 | 7,106 | 15,205 | 88,620 | 22,155.00 |
| San Jose | 30,743 | 4,819 | - | 83,766 | - | 15,205 | 134,533 | 33,633.25 |
| San Luis Obispo | 30,743 | 5,055 | 342 | 87,864 | 5,945 | 15,205 | 145,154 | 36,288.50 |
| San Marcos | 11,956 | 5,111 | 377 | 88,834 | 6,553 | 5,913 | 118,744 | 29,686.00 |
| Sonoma | 30,743 | 817 | 409 | 14,194 | 7,109 | 15,205 | 68,477 | 17,119.25 |
| Stanislaus | 11,956 | 1,238 | - | 21,515 | - | 5,913 | 40,622 | 10,155.50 |
| Chancellor's Office | 11,956 | - | - | - | - | 5,913 | 17,869 | 4,467.25 |
| Total | 462,858 | 77,293 | 8,112 | 1,343,003 | 140,987 | 228,919 | 2,261,172 | 565,293.00 |
| CSU Fund | 472 | 472 | 471 | 472 | 471 | 472 | | |
| CAMPUS ENTRIES (FIRMS): | | | | | | | | |
| DEBIT OBJECT CODE | 660025 | 603091 | 603091 | 603092 | 603092 | 612001 | | |
| CREDIT OBJECT CODE | 101100 | 101100 | 101100 | 101100 | 101100 | 101100 | | |
| DR'S OFFICE ENTRIES (FIRMS) : | | | | | | | | |
| DEBIT OBJECT CODE | 101100 | 101100 | 101100 | 101100 | 101100 | 101100 | | |
| CREDIT OBJECT CODE | 580194 | 107090 | 107090 | 107090 | 107090 | 107090 | | |

(1) Transfers to occur about July, October, January, and April.

(2) The indirect costs are passed down to campuses through Cash Posting Orders.

(3) Benefit Costs for Retired Annuitants are passed on to campuses based on where retirement expenses were recorded two fiscal years ago.

(4) <u>Distribution of Admin State Pro Rata methodology</u>: unchanged from prior years with campuses classified into two

groups, large and medium/small, based on prior year revenues for the enterprise programs. The ten campuses with higher revenue bases will be allocated two-thirds of the indirect pro rata charges. The medium/small campuses will be allocated the remaining one-third of the costs.

(5) Please note that the State pro rata and Chancellor's Office overhead costs will be charged to all enterprise funds.

Auxiliary Organizations that have debt, whether that debt is issued through the Systemwide Revenue Bond program

or through the auxiliary itself, will also be allocated a portion of the costs.

(6) Accounting process contact: Cindy Gong at (562) 951-4542

(7) <u>Centrally paid direct costs</u>, which mainly consists of debt service, transfer dates are different (semi-annual) and are in a separate attachment.

THE CALIFORNIA STATE UNIVERSITY STUDENT UNION PROGRAM 2019/20 Centrally Paid <u>Indirect</u> Costs ⁽¹⁾

| | Chancellor's Office Overhead Costs | Dental Benefits for Retired Annuitants | Health Benefits for Retired Annuitants | Department of Finance Admin Costs | Total Indirect Cost Allocation | Quarterly Transfer Amount ⁽¹⁾ |
|--------------------------------------|--|--|---|---|-----------------------------------|--|
| Bakersfield | 11,956 | - | - | 5,913 | 17,869 | 4,467.25 |
| Channel Islands | 11,956 | - | - | 5,913 | 17,869 | 4,467.25 |
| Chico | 11,956 | - | - | 5,913 | 17,869 | 4,467.25 |
| Dominguez Hills | 11,956 | - | - | 5,913 | 17,869 | 4,467.25 |
| East Bay | 11,956 | 2,635 | 45,793 | 5,913 | 66,297 | 16,574.25 |
| Fresno | 11,956 | - | - | 5,913 | 17,869 | 4,467.25 |
| Fullerton | 30,743 | - | - | 15,205 | 45,948 | 11,487.00 |
| Humboldt | 11,956 | - | - | 5,913 | 17,869 | 4,467.25 |
| Long Beach | 30,743 | - | - | 15,205 | 45,948 | 11,487.00 |
| Los Angeles | 11,956 | - | - | 5,913 | 17,869 | 4,467.25 |
| Monterey Bay | - | 287 | 4,991 | - | 5,278 | 1,319.50 |
| Northridge | 30,743 | - | - | 15,205 | 45,948 | 11,487.00 |
| Pomona | 30,743 | - | - | 15,205 | 45,948 | 11,487.00 |
| Sacramento | 30,743 | - | - | 15,205 | 45,948 | 11,487.00 |
| San Bernardino | 11,956 | - | - | 5,913 | 17,869 | 4,467.25 |
| San Diego | 30,743 | - | - | 15,205 | 45,948 | 11,487.00 |
| San Francisco | 30,743 | 6,273 | 109,027 | 15,205 | 161,248 | 40,312.00 |
| San Jose | 30,743 | - | - | 15,205 | 45,948 | 11,487.00 |
| San Luis Obispo | 30,743 | - | - | 15,205 | 45,948 | 11,487.00 |
| San Marcos | 11,956 | 5,053 | 87,838 | 5,913 | 110,760 | 27,690.00 |
| Sonoma | 30,743 | 3,094 | 53,787 | 15,205 | 102,829 | 25,707.25 |
| Stanislaus | 11,956 | - (8 |) - (8) | 5,913 | 17,869 | 4,467.25 |
| Total | 438,946 | 17,342 | 301,436 | 217,093 | 974,817 | 243,704.25 |
| CSU Fund | 534 | 534 | 534 | 534 | | |
| CAMPUS ENTRIES (FIRMS): | | | | | | |
| DEBIT OBJECT CODE | 660025 | 603091 | 603092 | 612001 | | |
| CREDIT OBJECT CODE | 101100 | 101100 | 101100 | 101100 | | |
| CHANCELLOR'S OFFICE ENTRIES (FIRMS): | | | | | | |
| DEBIT OBJECT CODE | 101100 | 101100 | 101100 | 101100 | | |
| CREDIT OBJECT CODE | 580194 | 107090 | 107090 | 107090 | | |

(1) Transfers to occur about July, October, January, and April.

(2) The indirect costs are passed down to campuses through Cash Posting Orders.

(3) Benefit Costs for Retired Annuitants are passed on to campuses based on where retirement expenses were recorded two fiscal years ago.

(4) Distribution of Admin State Pro Rata methodology : unchanged from prior years with campuses classified into two

groups, large and medium/small, based on prior year revenues for the enterprise programs. The ten campuses with higher

revenue bases will be allocated two-thirds of the indirect pro rata charges. The medium/small campuses will be allocated the remaining one-third of the costs.

(5) Please note that the State pro rata and Chancellor's Office overhead costs will be charged to all enterprise funds.

Auxiliary Organizations that have debt, whether that debt is issued through the Systemwide Revenue Bond program

or through the auxiliary itself, will also be allocated a portion of the costs.

(6) Accounting process contact: Cindy Gong at (562) 951-4542

(7) Centrally paid direct costs, which mainly consists of debt service, transfer dates are different (semi-annual)

and are in a separate attachment.

(8) Stanislaus Student Recreation Complex charges on Attachment 5A.

THE CALIFORNIA STATE UNIVERSITY STUDENT RECREATION COMPLEX 2019/20 Centrally Paid <u>Indirect</u> Costs

| | Chancellor's Office Overhead Costs | Dental Benefits for Retired Annuitants | Health Benefits for Retired Annuitants | Department of Finance Admin Costs | Total Indirect Cost Allocation | Quarterly Transfer Amount ⁽¹⁾ |
|--------------------------------------|--|--|--|---|-----------------------------------|--|
| Stanislaus Recreation Complex | 11,956 | 1,909 | 33,182 | 5,913 | 52,960 | 13,240.00 |
| Total | 11,956 | 1,909 | 33,182 | 5,913 | 52,960 | 13,240.00 |
| CSU Fund | 534 | 534 | 534 | 534 | | |
| CAMPUS ENTRIES (FIRMS): | | | | | | |
| DEBIT OBJECT CODE | 660025 | 603091 | 603092 | 612001 | | |
| CREDIT OBJECT CODE | 101100 | 101100 | 101100 | 101100 | | |
| CHANCELLOR'S OFFICE ENTRIES (FIRMS): | | | | | | |
| DEBIT OBJECT CODE | 101100 | 101100 | 101100 | 101100 | | |
| CREDIT OBJECT CODE | 580194 | 107090 | 107090 | 107090 | | |

(1) <u>Transfers</u> to occur about July, October, January, and April.

(2) The indirect costs are passed down to campuses through Cash Posting Orders.

(3) Benefit Costs for Retired Annuitants are passed on to campuses based on where retirement expenses were recorded two fiscal years ago.

(4) <u>Distribution of Admin State Pro Rata methodology</u>: unchanged from prior years with campuses classified into two groups, large and medium/small, based on prior year revenues for the enterprise programs. The ten campuses with higher revenue bases will be allocated two-thirds of the indirect pro rata charges. The medium/small campuses will be allocated

the remaining one-third of the costs.

(5) Please note that the State pro rata and Chancellor's Office overhead costs will be charged to all enterprise funds. Auxiliary Organizations that have debt, whether that debt is issued through the Systemwide Revenue Bond program

or through the auxiliary itself, will also be allocated a portion of the costs.

(6) Accounting process contact: Cindy Gong at (562) 951-4542

(7) <u>Centrally paid direct costs</u>, which mainly consists of debt service, transfer dates are different (semi-annual) and are in a separate attachment.

THE CALIFORNIA STATE UNIVERSITY HEALTH CENTER FACILITIES FUND 2019/20 Centrally Paid <u>Indirect</u> Costs ⁽¹⁾

| | Chancellor's Office Overhead Costs | Department of Finance Admin Costs | Total Indirect Cost Allocation | Quarterly Transfer Amount ⁽¹⁾ |
|-------------------------------------|---------------------------------------|---|-----------------------------------|--|
| Bakersfield | 11,956 | 5,913 | 17,869 | 4,467.25 |
| Channel Islands | 11,956 | 5,913 | 17,869 | 4,467.25 |
| Chico | 11,956 | 5,913 | 17,869 | 4,467.25 |
| Dominguez Hills | 11,956 | 5,913 | 17,869 | 4,467.25 |
| East Bay | 11,956 | 5,913 | 17,869 | 4,467.25 |
| Fresno | 11,956 | 5,913 | 17,869 | 4,467.25 |
| Fullerton | 30,743 | 15,205 | 45,948 | 11,487.00 |
| Humboldt | 11,956 | 5,913 | 17,869 | 4,467.25 |
| Long Beach | 30,743 | 15,205 | 45,948 | 11,487.00 |
| Los Angeles | 11,956 | 5,913 | 17,869 | 4,467.25 |
| Maritime Academy | - | - | - | - |
| Monterey Bay | - | - | - | - |
| Northridge | 30,743 | 15,205 | 45,948 | 11,487.00 |
| Pomona | 30,743 | 15,205 | 45,948 | 11,487.00 |
| Sacramento | 30,743 | 15,205 | 45,948 | 11,487.00 |
| San Bernardino | 11,956 | 5,913 | 17,869 | 4,467.25 |
| San Diego | 30,743 | 15,205 | 45,948 | 11,487.00 |
| San Francisco | 30,743 | 15,205 | 45,948 | 11,487.00 |
| San Jose | 30,743 | 15,205 | 45,948 | 11,487.00 |
| San Luis Obispo | 30,743 | 15,205 | 45,948 | 11,487.00 |
| San Marcos | 11,956 | 5,913 | 17,869 | 4,467.25 |
| Sonoma | 30,743 | 15,205 | 45,948 | 11,487.00 |
| Stanislaus | 11,956 | 5,913 | 17,869 | 4,467.25 |
| Total | 438,946 | 217,093 | 656,039 | 164,009.75 |
| CSU Fund | 452 | 452 | | |
| CAMPUS ENTRIES (FIRMS): | | | | |
| DEBIT OBJECT CO | DE 660025 | 612001 | | |
| CREDIT OBJECT CO | DE 101100 | 101100 | | |
| CHANCELLOR'S OFFICE ENTRIES (FIRMS) | | | | |
| DEBIT OBJECT CO | | 101100 | | |
| CREDIT OBJECT CO | DE 580194 | 107090 | | |

(1) <u>Transfers</u> to occur about July, October, January, and April.

(2) The indirect costs are passed down to campuses through Cash Posting Orders.

(3) The greatest portion of the State Pro Rata, which is the health benefits costs, is passed on to campuses based on where retirement expenses were recorded two fiscal years ago.

(4) <u>Distribution of Admin State Pro Rata methodology</u>: unchanged from prior years with campuses classified into two groups, large and medium/small, based on prior year revenues for the enterprise programs. The ten campuses with higher revenue bases will be allocated two-thirds of the indirect pro rata charges. The medium/small campuses will be allocated the remaining one-third of the costs.

(5) Please note that the State pro rata and Chancellor's Office overhead costs will be charged to all enterprise funds. Auxiliary Organizations that have debt, whether that debt is issued through the Systemwide Revenue Bond program or through the auxiliary itself, will also be allocated a portion of the costs.

(6) Accounting process contact: Cindy Gong at (562) 951-4542

(7) <u>Centrally paid direct costs</u>, which mainly consists of debt service, transfer dates are different (semi-annual) and are in a separate attachment.

THE CALIFORNIA STATE UNIVERSITY AUXILIARY ORGANIZATIONS AND OTHER 2019/20 Centrally Paid <u>Indirect</u> Costs

| | Chancellor's Office Overhead Costs | Department of Finance Admin Costs | Total Indirect Cost Allocation | Quarterly Transfer Amount ⁽¹⁾ |
|--|--|---|-----------------------------------|--|
| Channel Islands Site Authority | 11,956 | 5,913 | 17,869 | 4,467.25 |
| Chico Research Foundation | 11,956 | 5,913 | 17,869 | 4,467.25 |
| East Bay Foundation | 11,956 | 5,913 | 17,869 | 4,467.25 |
| Fresno Association | 11,956 | 5,913 | 17,869 | 4,467.25 |
| Fullerton Auxiliary Services Corporation | 30,743 | 15,205 | 45,948 | 11,487.00 |
| Long Beach Foundation | 30,743 | 15,205 | 45,948 | 11,487.00 |
| Long Beach Forty-Niner Shops | 30,743 | 15,205 | 45,948 | 11,487.00 |
| Los Angeles University Auxiliary Services | 11,956 | 5,913 | 17,869 | 4,467.25 |
| Monterey Bay Foundation | 11,956 | 5,913 | 17,869 | 4,467.25 |
| Northridge University Corporation | 30,743 | 15,205 | 45,948 | 11,487.00 |
| Pomona Foundation | 30,743 | 15,205 | 45,948 | 11,487.00 |
| Sacramento Capital Public Radio Station | 30,743 | 15,205 | 45,948 | 11,487.00 |
| Sacramento University Enterprises, Inc. | 30,743 | 15,205 | 45,948 | 11,487.00 |
| San Diego Research Foundation | 30,743 | 15,205 | 45,948 | 11,487.00 |
| San Diego Aztec Shops | 30,743 | 15,205 | 45,948 | 11,487.00 |
| San Jose Associated Students, Inc. | - | - | - | - |
| San Luis Obispo (Cal Poly) Corporation | - | - | - | - |
| San Marcos University Corporation | 11,956 | 5,913 | 17,869 | 4,467.25 |
| Stanislaus Auxiliary and Business Services (8) | 11,956 | 5,913 | 17,869 | 4,467.25 |
| Total | 372,335 | 184,149 | 556,484 | 139,121.00 |
| CSU Fund | 537 | 537 | | |
| CAMPUS ENTRIES (FIRMS): | | | | |
| DEBIT OBJECT CODE | 660025 | 612001 | | |
| CREDIT OBJECT CODE | 101100 | 101100 | | |
| CHANCELLOR'S OFFICE ENTRIES (FIRMS): | | | | |

CHANCELLOR'S OFFICE ENTRIES (FIRMS)

DEBIT OBJECT COD CREDIT OBJECT COD

| S): | | | |
|-----|--------|--------|--|
| DE | 101100 | 101100 | |
| DE | 580194 | 107090 | |
| | | | |

(1) Transfers to occur about July, October, January, and April.

(2) The indirect costs are passed down to campuses through Cash Posting Orders.

(3) The greatest portion of the State Pro Rata, which is the health benefits costs, is passed on to campuses based on where retirement expenses were recorded two fiscal years ago.

(4) <u>Distribution of Admin State Pro Rata methodology</u>: unchanged from prior years with campuses classified into two groups, large and medium/small, based on prior year revenues for the enterprise programs. The ten campuses with higher revenue bases will be allocated two-thirds of the indirect pro rata charges. The medium/small campuses will be allocated the remaining one-third of the costs.

(5) Please note that the State pro rata and Chancellor's Office overhead costs will be charged to all enterprise funds. Auxiliary Organizations that have debt, whether that debt is issued through the Systemwide Revenue Bond program or through the auxiliary itself, will also be allocated a portion of the costs.

(6) Accounting process contact: Cindy Gong at (562) 951-4542

(7) <u>Centrally paid direct costs</u>, which mainly consists of debt service, transfer dates are different (semi-annual) and are in a separate attachment.

(8) Rename entity from Stanislaus Student Recreation Center to Stanislaus Auxiliary and Business Services.

Due to an error in 2016, no charges have been passed down. Charges will resume 19/20.

THE CALIFORNIA STATE UNIVERSITY TRUST FUND - MISC TRUST 2019/20 Centrally Paid <u>Indirect</u> Costs ⁽¹⁾

| | Dental Benefits for Retired Annuitants | Health Benefits for Retired Annuitants | Department of Finance Admin Costs | Total Indirect Cost Allocation | Quarterly Transfer Amount (1) |
|--------------------------------------|--|--|---|-----------------------------------|-------------------------------------|
| Bakersfield | 188 | 3,262 | 505 | 3,955 | 988.75 |
| Channel Islands | 3,476 | 60,420 | 9,349 | 73,245 | 18,311.25 |
| Chico | 139 | 2,419 | 374 | 2,932 | 733.00 |
| Dominguez Hills | 2,886 | 50,155 | 7,761 | 60,802 | 15,200.50 |
| East Bay | 714 | 12,404 | 1,919 | 15,037 | 3,759.25 |
| Fresno | 295 | 5,124 | 793 | 6,212 | 1,553.00 |
| Fullerton | 4,208 | 73,135 | 11,316 | 88,659 | 22,164.75 |
| Humboldt | 1,013 | 17,611 | 2,725 | 21,349 | 5,337.25 |
| Long Beach | 1,886 | 32,784 | 5,073 | 39,743 | 9,935.75 |
| Los Angeles | 424 | 7,377 | 1,141 | 8,942 | 2,235.50 |
| Maritime Academy | - | - | - | - | - |
| Monterey Bay | 50 | 869 | 135 | 1,054 | 263.50 |
| Northridge | 3,249 | 56,479 | 8,739 | 68,467 | 17,116.75 |
| Pomona | 613 | 10,655 | 1,649 | 12,917 | 3,229.25 |
| Sacramento | 378 | 6,572 | 1,017 | 7,967 | 1,991.75 |
| San Bernardino | 1,065 | 18,517 | 2,865 | 22,447 | 5,611.75 |
| San Diego | - | - | - | - | - |
| San Francisco | 14,024 | 243,762 | 37,718 | 295,504 | 73,876.00 |
| San Jose | 11,837 | 205,744 | 31,836 | 249,417 | 62,354.25 |
| San Luis Obispo | 8,921 | 155,063 | 23,994 | 187,978 | 46,994.50 |
| San Marcos | 898 | 15,605 | 2,415 | 18,918 | 4,729.50 |
| Sonoma | 21,288 | 370,016 | 57,254 | 448,558 | 112,139.50 |
| Stanislaus | 1,615 | 28,078 | 4,345 | 34,038 | 8,509.50 |
| Chancellor's Office | 4,654 | 60,633 | 9,382 | 74,669 | 18,667.25 |
| Total | 83,821 | 1,436,684 | 222,305 | 1,742,810 | 435,702.50 |
| CSU Fund | 496 | 496 | 496 | | |
| CAMPUS ENTRIES (FIRMS): | | | | | |
| DEBIT OBJECT CODE | 603091 | 603092 | 612001 | | |
| CREDIT OBJECT CODE | 101100 | 101100 | 101100 | | |
| CHANCELLOR'S OFFICE ENTRIES (FIRMS): | | | | | |
| DEBIT OBJECT CODE | 101100 | 101100 | 101100 | | |
| CREDIT OBJECT CODE | 107090 | 107090 | 107090 | | |

(1) <u>Transfers</u> to occur about July, October, January, and April.

(2) The indirect costs are passed down to campuses through Cash Posting Orders.

(3) Benefit Costs for Retired Annuitants are passed on to campuses based on where retirement expenses were recorded two fiscal years ago.

(4) Accounting process contact: Sherry Pickering at (562) 951-4531

THE CALIFORNIA STATE UNIVERSITY <u>HOUSING</u> PROGRAM (1) 2019/20 Debt Service (2)

| | Debt Service 11/1/19 Payment <u>Including</u> Capitalized Interest and/or CP Redemption (3) | 11/1/19 Capitalized Interest and/or CP Redemption (4) | Affordable Student Housing Loans | Total Net Transfer Amount due on October 1, 2019 (5)(6) | Debt Service 5/1/2020 Payment <u>Including</u> Capitalized Interest and/or CP Redemption (7) | 5/1/2020 Capitalized Interest and/or CP Redemption (4) | Total Net Transfer Amount due on April 1, 2020 (5)(6) |
|------------------|---|--|---|---|---|---|--|
| Bakersfield | 1,240,875.00 | _ | 224,879.61 | 1,465,754.61 | 687,375.00 | _ | 687,375.00 |
| Channel Islands | 4,922,999.16 | | 224,879.01 | 4,922,999.16 | 2,331,502.48 | | 2,331,502.48 |
| Chico | 2,684,025.00 | | _ | 2,684,025.00 | 1,138,375.00 | | 1,138,375.00 |
| Dominguez Hills | 1,882,675.00 | (1,161,500.00) | _ | 721,175.00 | 1,187,625.00 | (1,161,500.00) | 26,125.00 |
| East Bay | 3,355,337.96 | (1,101,500.00) | 68,054.00 | 3,423,391.96 | 1,305,334.54 | - | 1,305,334.54 |
| Fullerton | 8,395,921.80 | _ | 42,663.00 | 8,438,584.80 | 3,939,415.70 | _ | 3,939,415.70 |
| Humboldt | 2,412,521.35 | _ | - | 2,412,521.35 | 880,142.40 | _ | 880,142.40 |
| Long Beach | | | _ | - | - | _ | |
| Los Angeles | 4,697,504.35 | (4,390,050.78) | 45,918.00 | 353,371.57 | 4,549,003.51 | (4,390,050.78) | 158,952.73 |
| Maritime Academy | 1,470,800.00 | (4,550,050.70) | | 1,470,800.00 | 729,825.00 | - | 729,825.00 |
| Northridge | 3,348,820.00 | | - | 3,348,820.00 | 846,425.00 | _ | 846,425.00 |
| Pomona | 7,274,675.00 | (3,209,375.00) | - | 4,065,300.00 | 4,927,425.00 | _ | 4,927,425.00 |
| Sacramento | 4,144,282.91 | - | - | 4,144,282.91 | 1,881,579.59 | _ | 1,881,579.59 |
| San Bernardino | 6,043,887.34 | - | - | 6,043,887.34 | 2,692,740.60 | _ | 2,692,740.60 |
| San Diego | 15,092,962.65 | (3,135,625.00) | - | 11,957,337.65 | 8,536,605.14 | (121,610.06) | 8,414,995.08 |
| San Francisco | 11,810,019.56 | - | - | 11,810,019.56 | 3,961,862.46 | - | 3,961,862.46 |
| San Jose | 16,125,279.19 | | - | 16,125,279.19 | 6,722,302.06 | - | 6,722,302.06 |
| San Luis Obispo | 23,265,145.06 | | - | 23,265,145.06 | 10,752,886.19 | | 10,752,886.19 |
| Sonoma | 8,870,142.83 | | - | 8,870,142.83 | 3,304,490.97 | - | 3,304,490.97 |
| Stanislaus | 754,075.00 | - | - | 754,075.00 | 256,950.00 | - | 256,950.00 |
| Total | 127,791,949.16 | (11,896,550.78) | 381,514.61 | 116,276,912.99 | 60,631,865.64 | (5,673,160.84) | 54,958,704.80 |

(1) Please contact Angelique Sutanto at (562) 951-4565 or Rosa Renaud at (562) 951-4566 for questions on your program.

(2) Please see FS 2019-01 Attachment 10 for Other Direct Costs.

(3) Consist of both principal and interest payments.

(4) Payment comes from bond proceeds and CP Redemption/SMIF Earnings, which offset debt service when applicable.

(5) The direct costs will be passed down to campuses through a semi-annual Cash Posting Order (CPO) on October 1 and April 1. The charges should initially pass through the State University Trust (0948) and then

allocated to the appropriate program and State/CSU fund.

(6) Please contact Dagoberto Escobedo at (562) 951-4561 for questions on Accounting process.

(7) Consist of interest payments only.

THE CALIFORNIA STATE UNIVERSITY HOUSING PROGRAM (1) 2019/20 Centrally Paid Direct Program Costs (2)

| | Estimated State Treasurer's Bond Services (2) | Audit Fees | Financial Advisor Retainer Fees (3) | Rating Agency Surveillance Fees | 2019/20 Total Direct Cost Allocation (4)(5) | Net Semi-Ai Transfer An |
|------------------|--|------------|--|--|--|----------------------------|
| Bakersfield | 2,240.68 | 2,130.00 | _ | 289.00 | 4,659.68 | 2 |
| Channel Islands | 8,138.00 | 2,130.00 | - | 289.00 | 10,557.00 | 5 |
| Chico | 4,076.68 | 2,130.00 | - | 289.00 | 6,495.68 | 3 |
| Dominguez Hills | 4,112.84 | 2,130.00 | - | 289.00 | 6,531.84 | 3 |
| East Bay | 4,763.18 | 2,130.00 | - | 289.00 | 7,182.18 | 3 |
| Fullerton | 12,341.58 | 5,948.00 | 2,500.00 | 289.00 | 21,078.58 | 10 |
| Humboldt | 3,331.38 | 2,130.00 | _, | 289.00 | 5,750.38 | 2 |
| Long Beach | - | 5,948.00 | 2,500.00 | 289.00 | 8,737.00 | 4 |
| Los Angeles | 17,958.70 | 2,130.00 | - | 289.00 | 20,377.70 | 10 |
| Maritime Academy | 3,041.16 | 2,129.00 | - | 289.00 | 5,459.16 | 2 |
| Northridge | 3,230.38 | 5,948.00 | - | 289.00 | 9,467.38 | 4 |
| Pomona | 16,220.50 | 5,948.00 | - | 289.00 | 22,457.50 | 11 |
| Sacramento | 6,691.06 | 5,948.00 | - | 289.00 | 12,928.06 | 6 |
| San Bernardino | 9,745.90 | 2,130.00 | - | 289.00 | 12,164.90 | 6 |
| San Diego | 29,772.96 | 5,948.00 | 2,500.00 | 289.00 | 38,509.96 | 19 |
| San Francisco | 13,951.94 | 5,948.00 | - | 289.00 | 20,188.94 | 10 |
| San Jose | 23,621.52 | 5,948.00 | 2,500.00 | 289.00 | 32,358.52 | 16 |
| San Luis Obispo | 37,451.42 | 5,948.00 | - | 289.00 | 43,688.42 | 21 |
| Sonoma | 12,234.06 | 5,948.00 | - | 289.00 | 18,471.06 | 9 |
| Stanislaus | 947.86 | 2,130.00 | - | 289.00 | 3,366.86 | 1 |
| Total | 213,871.80 | 80,779.00 | 10,000.00 | 5,780.00 | 310,430.80 | 155 |
| CSU Fund | 531 | 531 | 531 | 531 | | |

CAMPUS ENTRIES (FIRMS):

| • | 7 | | | |
|--------------------|--------|--------|--------|--------|
| DEBIT OBJECT CODE | 660014 | 613001 | 660090 | 613001 |
| CREDIT OBJECT CODE | 101100 | 101100 | 101100 | 101100 |

CHANCELLORS OFFICE ENTRIES (FIRMS):

| CHANCELLONS OFFICE EN | | | | |
|-----------------------|--------|--------|--------|--------|
| DEBIT OBJECT CODE | 101100 | 101100 | 101100 | 101100 |
| CREDIT OBJECT CODE | 660014 | 613001 | 660090 | 613001 |

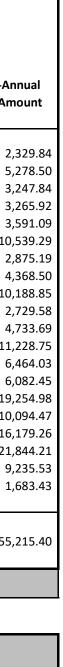
(1) Please contact Angelique Sutanto at (562) 951-4565 or Rosa Renaud at (562) 951-4566 for questions on your program.

(2) Please see FS 2019-01 Attachment 9 for <u>Debt Service</u>.

(3) Only programs that have had work performed by Financial Advisor (through Financing and Treasury) are charged a portion of the retainer fee for this period.

(4) The direct costs will be passed down to campuses through a semi-annual Cash Posting Order (CPO) on October 1 and April 1. The charges should initially pass through the State University Trust (0948) and then allocated to the appropriate program and State/CSU fund.

(5) Please contact Dagoberto Escobedo at (562) 951-4561 for questions on Accounting process.



THE CALIFORNIA STATE UNIVERSITY <u>PARKING</u> PROGRAM (1) 2019/20 Debt Service (2)

| | Debt Service 11/1/2019 Payment <u>Including</u> Capitalized Interest and/or CP Redemption (3) | 11/1/2019 Capitalized Interest CP Redemption (4) | Total Net Transfer Amount due on October 1, 2019 (5)(6) | Debt Service 5/1/2020 Payment Including Capitalized Interest and/or CP Redemption (7) | 5/1/2020 Capitalized Interest and/or CP Redemption (4) | Α |
|---------------------|---|---|---|--|---|---|
| Bakersfield | - | - | - | _ | - | |
| Chancellor's Office | - | - | - | - | - | |
| Channel Islands | 134,892.96 | - | 134,892.96 | 47,086.65 | - | |
| Chico | 515,662.46 | - | 515,662.46 | 218,762.54 | - | |
| Dominguez Hills | - | - | - | - | - | |
| East Bay | - | - | - | - | - | |
| Fresno | - | - | - | - | - | |
| Fullerton | 3,222,175.01 | - | 3,222,175.01 | 992,468.24 | - | |
| Humboldt | - | - | - | - | - | |
| Long Beach | 2,235,425.00 | - | 2,235,425.00 | 713,300.00 | - | |
| Los Angeles | 1,902,825.00 | (1,309,250.00) | 593,575.00 | 1,443,825.00 | (34,595.69) | |
| Maritime Academy | - | - | - | - | - | |
| Monterey Bay | - | - | - | - | - | |
| Northridge | 2,795,131.25 | (627,500.00) | 2,167,631.25 | 1,239,631.25 | (627,500.00) | |
| Pomona | 3,339,687.50 | - | 3,339,687.50 | 1,287,437.50 | - | |
| Sacramento (8) | | - | 2,462,831.25 | 843,331.25 | - | |
| San Bernardino | 1,600,751.21 | - | 1,600,751.21 | 507,134.79 | - | |
| San Diego | 2,016,915.36 | - | 2,016,915.36 | 490,300.60 | - | |
| San Francisco | 178,746.86 | - | 178,746.86 | 71,246.89 | - | |
| San Jose | - | - | - | - | - | |
| San Luis Obispo | 1,450,625.00 | - | 1,450,625.00 | 528,125.00 | - | |
| San Marcos | 1,887,478.75 | - | 1,887,478.75 | 739,603.75 | - | |
| Sonoma | 445,506.25 | - | 445,506.25 | 122,631.25 | - | |
| Stanislaus | - | - | - | - | - | |
| Total | 24,188,653.86 | (1,936,750.00) | 22,251,903.86 | 9,244,884.71 | (662,095.69) | |

(1) Please contact Angelique Sutanto at (562) 951-4565 or Rosa Renaud at (562) 951-4566 for questions on your program.

(2) Please see FS 2019-01 Attachment 12 for Other Direct Costs.

(3) Consist of both principal and interest payments.

(4) Payment comes from bond proceeds and CP Redemption/SMIF Earnings, which offset debt service when applicable.

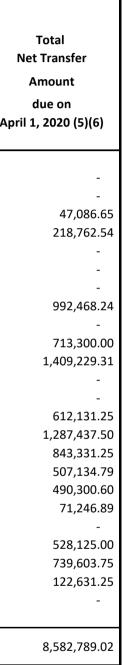
(5) The direct costs will be passed down to campuses through a semi-annual Cash Posting Order (CPO) on October 1 and April 1.

The charges should initially pass through the State University Trust (0948) and then allocated to the appropriate program and State/CSU fund.

(6) Please contact Dagoberto Escobedo at (562) 951-4561 for questions on Accounting process.

(7) Consist of interest payments only.

(8) Does not include commercial paper (CP) debt service. Please coordinate with Syrus En.



THE CALIFORNIA STATE UNIVERSITY PARKING PROGRAM (1) 2019/20 Centrally Paid Direct Program Costs (2)

| | | | | | I I | | |
|----------------------|--|---|------------|---|--|---|---|
| | Estimated State Controller Parking Payroll Deductions | Estimated State Treasurer's Bond Services | Audit Fees | Financial Advisor Retainer Fees (3) | Rating Agency Surveillance Fees | 2019/20 Total Direct Cost Allocation | Net Semi-Annual Transfer Amount (4)(5) |
| Bakersfield | 5,029.90 | | | | | 5,029.90 | 2,514.95 |
| Chancellor's Office | 5,383.12 | | | | | 5,383.12 | 2,691.56 |
| Channel Islands | | 174.20 | - 2 120 00 | - | - | | |
| | 2,764.71 | 174.39 | 2,130.00 | - | 289.00 | 5,358.10 | 2,679.05 |
| Chico | 3,717.36 | 726.86 | 2,130.00 | - | 289.00 | 6,863.22 | 3,431.61 |
| Dominguez Hills | 8,528.81 | 3,714.81 | - | 2,500.00 | - | 14,743.62 | 7,371.81 |
| East Bay - | 10,808.52 | - | - | - | - | 10,808.52 | 5,404.26 |
| Fresno | 7,617.64 | - | - | - | - | 7,617.64 | 3,808.82 |
| Fullerton | 10,495.79 | 6,723.60 | 5,948.00 | 2,500.00 | 289.00 | 25,956.40 | 12,978.20 |
| Humboldt | 7,431.82 | - | - | - | - | 7,431.82 | 3,715.91 |
| Long Beach | 25,675.92 | 2,490.28 | 5,948.00 | - | 289.00 | 34,403.20 | 17,201.60 |
| Los Angeles | 6,095.79 | 4,978.31 | 2,130.00 | - | 289.00 | 13,493.10 | 6,746.55 |
| Maritime Academy | 2,867.66 | - | - | - | - | 2,867.66 | 1,433.83 |
| Monterey Bay | 6,137.06 | - | - | - | - | 6,137.06 | 3,068.53 |
| Northridge | 9,284.87 | 4,504.11 | 5,948.00 | - | 289.00 | 20,025.98 | 10,012.99 |
| Pomona | 14,212.70 | 4,451.92 | 5,948.00 | - | 289.00 | 24,901.62 | 12,450.81 |
| Sacramento | 8,910.95 | 2,888.29 | 5,948.00 | - | 289.00 | 18,036.24 | 9,018.12 |
| San Bernardino | 15,601.39 | 1,855.47 | 2,130.00 | 5,000.00 | 289.00 | 24,875.86 | 12,437.93 |
| San Diego | 22,516.35 | 1,840.75 | 5,948.00 | - | 289.00 | 30,594.10 | 15,297.05 |
| San Francisco | 9,995.97 | 238.25 | 5,948.00 | - | 289.00 | 16,471.22 | 8,235.61 |
| San Jose | 11,880.76 | - | - | - | - | 11,880.76 | 5,940.38 |
| San Luis Obispo | 15,529.87 | 1,795.98 | 5,948.00 | - | 289.00 | 23,562.85 | 11,781.42 |
| San Marcos | 9,837.17 | 2,488.75 | 2,130.00 | - | 289.00 | 14,744.92 | 7,372.46 |
| Sonoma | 4,403.33 | 465.13 | 5,948.00 | - | 289.00 | 11,105.46 | |
| Stanislaus | 5,521.80 | - | - | - | - | 5,521.80 | |
| Total | 230,249.27 | 39,336.90 | 64,182.00 | 10,000.00 | 4,046.00 | 347,814.17 | 173,907.08 |
| 472 | 472 | 472 | 472 | 472 | 472 | | |
| CAMPUS ENTRIES (FIRM | //S): | | | | | | |
| DEBIT OBJECT CODE | 617001 | 660014 | 613001 | 660090 | 613001 | | |
| CREDIT OBJECT CODE | 101100 | 101100 | 101100 | 101100 | 101100 | | |
| CHANCELLORS OFFICE | ENTRIES (FIRMS): | | | | | | |
| DEBIT OBJECT CODE | 101100 | 101100 | 101100 | 101100 | 101100 | | |
| CREDIT OBJECT CODE | 617001 | 660014 | 613001 | 660090 | 613001 | | |
| | | | | | | | |

| CANIF 05 LIVINIES (I INIV | 15]. | | | | | |
|---------------------------|--------|--------|--------|--------|--------|--|
| DEBIT OBJECT CODE | 617001 | 660014 | 613001 | 660090 | 613001 | |
| CREDIT OBJECT CODE | 101100 | 101100 | 101100 | 101100 | 101100 | |

| | - 1 - 1 | | | | |
|--------------------|---------|--------|--------|--------|--------|
| DEBIT OBJECT CODE | 101100 | 101100 | 101100 | 101100 | 101100 |
| CREDIT OBJECT CODE | 617001 | 660014 | 613001 | 660090 | 613001 |

(1) Please contact Angelique Sutanto at (562) 951-4565 or Rosa Renaud at (562) 951-4566 for questions on your program.

(2) Please see FS 2019-01 Attachment 11 for <u>Debt Service</u>.

(3) Only programs that have had work performed by Financial Advisor (through Financing and Treasury) are charged a portion of the retainer fee for this period. (4) Direct costs charges will be passed down to campuses through a semi-annual Cash Posting Order (CPO) on October 1 and April 1.

The charges should initially pass through the State University Trust (0948) and then allocated to the appropriate program and State/CSU fund.

(5) Please contact Dagoberto Escobedo at (562) 951-4561 for questions on Accounting process.

THE CALIFORNIA STATE UNIVERSITY STUDENT UNION PROGRAM (1) 2019/20 Debt Service (2)

| | Debt Service 11/1/2019 Payment <u>Including</u> Capitalized Interest and/or CP Redemption (3) | 11/1/2019 Capitalized Interest and/or CP Redemption (4) | Total Net Transfer Amount due on October 1, 2019 (5)(6) | Debt Service 5/1/2020 Payment <u>Including</u> Capitalized Interest and/or CP Redemption (7) | 5/1/2020 Capitalized Interest and/or CP Redemption (4) |
|-----------------|--|--|---|---|---|
| Bakersfield | 989,300.00 | - | 989,300.00 | 385,025.00 | - |
| Channel Islands | 593,025.00 | - | 593,025.00 | 265,025.00 | - |
| Chico | 3,840,092.89 | - | 3,840,092.89 | 1,323,713.36 | - |
| Dominguez Hills | 1,188,000.00 | - | 1,188,000.00 | 383,375.00 | - |
| East Bay | 1,775,163.06 | - | 1,775,163.06 | 837,682.19 | - |
| Fresno | 1,005,100.00 | - | 1,005,100.00 | 318,350.00 | - |
| Fullerton | 1,843,076.07 | - | 1,843,076.07 | 464,448.93 | - |
| Humboldt | 338,943.75 | - | 338,943.75 | 98,643.75 | - |
| Long Beach | 3,472,912.21 | - | 3,472,912.21 | 1,330,656.54 | - |
| Los Angeles | 1,618,000.00 | - | 1,618,000.00 | 587,875.00 | - |
| Monterey Bay | 1,097,000.00 | (1,097,000.00) | - | 1,097,000.00 | - |
| Northridge | 3,747,779.20 | - | 3,747,779.20 | 1,484,429.20 | - |
| Pomona | 3,588,420.00 | - | 3,588,420.00 | 1,424,817.50 | - |
| Sacramento | 5,034,921.69 | - | 5,034,921.69 | 2,103,417.06 | - |
| San Bernardino | 1,429,175.00 | - | 1,429,175.00 | 466,625.00 | - |
| San Diego | 6,376,515.38 | - | 6,376,515.38 | 2,494,040.87 | - |
| San Francisco | 3,085,443.75 | - | 3,085,443.75 | 1,423,218.75 | - |
| San Jose | 7,328,627.96 | - | 7,328,627.96 | 3,286,578.29 | - |
| San Luis Obispo | 3,821,536.22 | - | 3,821,536.22 | 1,962,557.28 | - |
| San Marcos | 1,960,424.91 | - | 1,960,424.91 | 972,150.09 | - |
| Sonoma | 693,575.00 | - | 693,575.00 | 229,475.00 | - |
| Stanislaus | 1,166,625.00 | (1,108,750.00) | 57,875.00 | 1,110,250.00 | (1,108,750.00) |
| Total | 55,993,657.09 | (2,205,750.00) | 53,787,907.09 | 24,049,353.81 | (1,108,750.00) |

(1) Please contact Angelique Sutanto at (562) 951-4565 or Rosa Renaud at (562) 951-4566 for questions on your program.

(2) Please see FS 2019-01 Attachment 14 for Other Direct Costs.

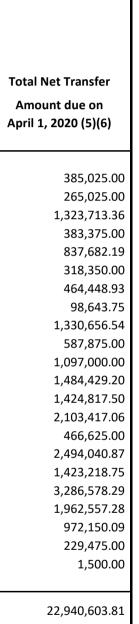
(3) Consist of both principal and interest payments.

(4) Payment comes from bond proceeds and CP Redemption/SMIF Earnings, which offset debt service when applicable.

(5) The direct costs will be passed down to campuses through a semi-annual Cash Posting Order (CPO) on October 1 and April 1. The charges should initially pass through the State University Trust (0948) and then allocated to the appropriate program and State/CSU fund.

(6) Please contact Dagoberto Escobedo at (562) 951-4561 for questions on Accounting process.

(7) Consist of interest payments only.



THE CALIFORNIA STATE UNIVERSITY <u>STUDENT UNION</u> PROGRAM (1) 2019/20 Centrally Paid <u>Direct</u> Program Costs (2)

| | Estimated State Treasurer's Bond Services | Audit Fees | Financial Advisor Retainer Fees (3) | Rating Agency Surveillance Fees | 2019/20 Total Direct Cost Allocation | Net Sen Transfer A |
|-----------------|--|------------|---|------------------------------------|---|-----------------------|
| Bakersfield | 1,374.86 | 2,130.00 | _ | 289.00 | 3,793.86 | |
| Channel Islands | 930.18 | 2,130.00 | - | 289.00 | 3,349.18 | |
| Chico | 5,005.70 | 2,130.00 | - | 289.00 | 7,424.70 | |
| Dominguez Hills | 1,324.24 | 2,130.00 | - | 289.00 | 3,743.24 | |
| East Bay | 2,365.50 | 2,130.00 | - | 289.00 | 4,784.50 | |
| Fresno | 1,110.34 | 2,130.00 | 2,500.00 | 289.00 | 6,029.34 | |
| Fullerton | 1,781.10 | 5,948.00 | - | 289.00 | 8,018.10 | |
| Humboldt | 372.88 | 2,130.00 | - | 289.00 | 2,791.88 | |
| Long Beach | 5,043.02 | 5,948.00 | - | 289.00 | 11,280.02 | |
| Los Angeles | 2,023.62 | 2,130.00 | - | 289.00 | 4,442.62 | |
| Monterey Bay | 3,444.42 | 2,129.00 | - | 289.00 | 5,862.42 | |
| Northridge | 4,318.10 | 5,948.00 | - | 289.00 | 10,555.10 | |
| Pomona | 5,266.72 | 5,948.00 | - | 289.00 | 11,503.72 | |
| Sacramento | 7,441.84 | 5,948.00 | - | 289.00 | 13,678.84 | |
| San Bernardino | 1,615.48 | 2,130.00 | - | 289.00 | 4,034.48 | |
| San Diego | 8,381.84 | 5,948.00 | 2,500.00 | 289.00 | 17,118.84 | |
| San Francisco | 4,846.36 | 5,948.00 | - | 289.00 | 11,083.36 | |
| San Jose | 10,814.46 | 5,948.00 | - | 289.00 | 17,051.46 | |
| San Luis Obispo | 5,257.26 | 5,948.00 | - | 289.00 | 11,494.26 | |
| San Marcos | 3,212.86 | 2,130.00 | - | 289.00 | 5,631.86 | |
| Sonoma | 855.26 | 5,948.00 | - | 289.00 | 7,092.26 | |
| Stanislaus | 3,494.66 | 2,130.00 | - | 289.00 | 5,913.66 | |
| Total | 80,280.70 | 85,039.00 | 5,000.00 | 6,358.00 | 176,677.70 | |
| CSU Fund | 534 | 534 | 534 | 534 | | |

CAMPUS ENTRIES (FIRMS):

| DEBIT OBJECT CODE | 660014 | 613001 | 660090 | 613001 | |
|--------------------|--------|--------|--------|--------|--|
| CREDIT OBJECT CODE | 101100 | 101100 | 101100 | 101100 | |

CHANCELLORS OFFICE ENTRIES (FIRMS):

| DEBIT OBJECT CODE 101100 101100 101100 101100 | | | | | |
|--|--------------------|--------|--------|--------|--------|
| | DEBIT OBJECT CODE | 101100 | 101100 | 101100 | 101100 |
| CREDIT OBJECT CODE 660014 613001 660090 613001 | CREDIT OBJECT CODE | 660014 | 613001 | 660090 | 613001 |

(1) Please contact Angelique Sutanto at (562) 951-4565 or Rosa Renaud at (562) 951-4566 for questions on your program.

(2) Please see FS 2019-01 Attachment 13 for <u>Debt Service</u>.

(3) Only programs that have had work performed by Financial Advisor (through Financing and Treasury) are charged a portion of the retainer fee for this period.(4) The direct costs will be passed down to campuses through a semi-annual Cash Posting Order (CPO) on October 1 and April 1.

The charges should initially pass through the State University Trust (0948) and then allocated to the appropriate program and State/CSU fund. (5) Please contact Dagoberto Escobedo at (562) 951-4561 for questions on Accounting process.

| emi-Annual Amount (4)(5) | |
|--|---|
| 1,896.93 1,674.59 3,712.35 1,871.62 2,392.25 3,014.67 4,009.05 1,395.94 5,640.01 2,221.31 2,931.21 5,277.55 5,751.86 6,839.42 2,017.24 8,559.42 5,541.68 8,525.73 5,747.13 2,815.93 3,546.13 2,956.83 | |
| 88,338.85 | |
| | |
| | |
| | |
| | I |
| | |

FS 2019-01 ATTACHMENT 15

THE CALIFORNIA STATE UNIVERSITY <u>STUDENT RECREATION COMPLEX</u> (1) 2019/20 Debt Service (2)

| | Debt Service 11/1/2019 Payment (3) | Total Net Transfer Amount due on October 1, 2019 (4)(5) | Debt Service 5/1/2020 Payment (6) | Total Net Transfer Amount due on April 1, 2020 (4)(5) |
|------------|---------------------------------------|---|---|---|
| Stanislaus | 655,150.00 | 655,150.00 | 281,025.00 | 281,025.00 |
| Total | 655,150.00 | 655,150.00 | 281,025.00 | 281,025.00 |

(1) Please contact Angelique Sutanto at (562) 951-4565 or Rosa Renaud at (562) 951-4566 for questions on your program.

(2) Please see FS 2019-01 Attachment 16 for Other Direct Costs.

(3) Consist of both principal and interest payments.

(4) The direct costs will be passed down to campuses through a semi-annual Cash Posting Order (CPO) on October 1 and April 1.

The charges should initially pass through the State University Trust (0948) and then allocated to the appropriate program and State/CSU fund.

(5) Please contact Dagoberto Escobedo at (562) 951-4561 for questions on Accounting process.

(6) Consist of interest payments only.

FS 2019-01 ATTACHMENT 16

THE CALIFORNIA STATE UNIVERSITY <u>STUDENT RECREATION COMPLEX</u> (1) 2019/20 Centrally Paid <u>Direct</u> Program Costs (2)

| | Estimated State Treasurer's Bond Services | Rating Agency Surveillance Fees | 2019/20 Total Direct Cost Allocation | Net Semi-Annual Transfer Amount (3)(4) |
|------------|--|--|---|---|
| Stanislaus | 992.12 | 290.00 | 1,282.12 | 641.06 |
| Total | 992.12 | 290.00 | 1,282.12 | 641.06 |
| CSU Fund | 534 | 534 | | |

CAMPUS ENTRIES (FIRMS):

| | 1 | | |
|--------------------|--------|--------|--|
| DEBIT OBJECT CODE | 660014 | 613001 | |
| CREDIT OBJECT CODE | 101100 | 101100 | |

CHANCELLORS OFFICE ENTRIES (FIRMS):

| DEBIT OBJECT CODE | 101100 | 101100 | |
|--------------------|--------|--------|--|
| CREDIT OBJECT CODE | 660014 | 613001 | |

(1) Please contact Angelique Sutanto at (562) 951-4565 or Rosa Renaud at (562) 951-4566 for questions on your program.

(2) Please see FS 2019-01 Attachment 15 for <u>Debt Service</u>.

(3) The direct costs will be passed down to campuses through a semi-annual Cash Posting Order (CPO) on October 1 and April 1. The charges should initially pass through the State University Trust (0948) and then allocated to the appropriate program and State/CSU fund.

(4) Please contact Dagoberto Escobedo at (562) 951-4561 for questions on Accounting process.

THE CALIFORNIA STATE UNIVERSITY <u>HEALTH CENTER</u> FACILITIES FUND (1) 2019/20 Debt Service (2)

| | Debt Service 11/1/2019 Payment <u>Including</u> Capitalized Interest and/or CP Redemption (3) | 11/1/2019 Capitalized Interest CP Redemption (4) | Total Net Transfer Amount due on October 1, 2019 (5)(6) | | Debt Service 5/1/2020 Payment <u>Including</u> Capitalized Interest and/or CP Redemption (7) | 5/1/2020 Capitalized Interest and/or CP Redemption (4) | Total Net Transfer Amount due on April 1, 2020 (5)(6) |
|------------------|---|---|---|---|---|---|---|
| Bakersfield | | | | Ī | | | |
| Channel Islands | - | - | - | | - | - | - |
| Chico | - | - | - | | - | - | - |
| Dominguez Hills | - | | | | - | - | - |
| East Bay | - | _ | | | _ | _ | |
| Fresno | _ | - | _ | | - | - | - |
| Fullerton | - | - | - | | - | - | - |
| Humboldt | - | - | - | | - | - | - |
| Long Beach | - | - | - | | - | - | - |
| Los Angeles | - | - | - | | - | - | - |
| Maritime Academy | - | - | - | | - | - | - |
| Monterey Bay | - | - | - | | - | - | - |
| Northridge | - | - | - | | - | - | - |
| Pomona | - | - | - | | - | - | - |
| Sacramento | - | - | - | | - | - | - |
| San Bernardino | 298,168.72 | - | 298,168.72 | | 154,818.68 | - | 154,818.68 |
| San Diego | 974,500.00 | - | 974,500.00 | | 364,625.00 | - | 364,625.00 |
| San Francisco | - | - | - | | - | - | - |
| San Jose | 945,125.00 | - | 945,125.00 | | 524,875.00 | - | 524,875.00 |
| San Luis Obispo | - | - | - | | - | - | - |
| San Marcos | 204,125.00 | - | 204,125.00 | | 111,875.00 | - | 111,875.00 |
| Sonoma | - | - | - | | - | - | - |
| Stanislaus | - | - | - | | - | - | - |
| Total | 2,421,918.72 | - | 2,421,918.72 | | 1,156,193.68 | - | 1,156,193.68 |

(1) Please contact Angelique Sutanto at (562) 951-4565 or Rosa Renaud at (562) 951-4566 for questions on your program.

(2) Please see FS 2019-01 Attachment 18 for Other Direct Costs.

(3) Consist of both principal and interest payments.

(4) Payment comes from bond proceeds and CP Redemption/SMIF Earnings, which offset debt service when applicable.

(5) The direct costs will be passed down to campuses through a semi-annual Cash Posting Order (CPO) on October 1 and April 1.

The charges should initially pass through the State University Trust (0948) and then allocated to the appropriate program and State/CSU fund.

(6) Please contact Dagoberto Escobedo at (562) 951-4561 for questions on Accounting process.

(7) Consist of interest payments only.

THE CALIFORNIA STATE UNIVERSITY <u>HEALTH CENTER</u> FACILITIES FUND (1) 2019/20 Centrally Paid <u>Direct</u> Program Costs (2)

| | Estimated State Treasurer's Bond Services | Rating Agency Surveillance Fees | 2019/20 Total Direct Cost Allocation | Net Semi-Annual Transfer Amount (3)(4) |
|------------------|---|--|---|---|
| Bakersfield | | _ | | |
| Channel Islands | | | | |
| Chico | _ | _ | _ | _ |
| Dominguez Hills | - | - | - | - |
| East Bay | - | - | - | - |
| Fresno | - | - | - | - |
| Fullerton | - | - | - | - |
| Humboldt | - | - | - | - |
| Long Beach | - | - | - | - |
| Los Angeles | - | - | - | - |
| Maritime Academy | - | - | - | - |
| Monterey Bay | - | - | - | - |
| Northridge | - | - | - | - |
| Pomona | - | - | - | - |
| Sacramento | - | - | - | - |
| San Bernardino | 415.28 | 289.00 | 704.28 | 352.14 |
| San Diego | 1,236.34 | 289.00 | 1,525.34 | 762.67 |
| San Francisco | - | - | - | - |
| San Jose | 1,710.88 | 289.00 | 1,999.88 | 999.94 |
| San Luis Obispo | - | - | - | - |
| San Marcos | 365.06 | 289.00 | 654.06 | 327.03 |
| Sonoma | - | - | - | - |
| Stanislaus | - | - | - | - |
| Total | 3,727.56 | 1,156.00 | 4,883.56 | 2,441.78 |
| CSU Fund | 452 | 452 | | |

CAMPUS ENTRIES (FIRMS):

| DEBIT OBJECT CODE | 660014 | 613001 | |
|--------------------|--------|--------|--|
| CREDIT OBJECT CODE | 101100 | 101100 | |

CHANCELLORS OFFICE ENTRIES (FIRMS):

| DEBIT OBJECT CODE | 101100 | 101100 | |
|--------------------|--------|--------|--|
| CREDIT OBJECT CODE | 660014 | 613001 | |

(1) Please contact Angelique Sutanto at (562) 951-4565 or Rosa Renaud at (562) 951-4566 for questions on your program.
(2) Please see FS 2019-01 Attachment 17 for <u>Debt Service</u>.

(3) The direct costs will be passed down to campuses through a semi-annual Cash Posting Order (CPO) on October 1 and April 1. The charges should initially pass through the State University Trust (0948) and then allocated to the appropriate program and State/CSU fund.

(4) Please contact Dagoberto Escobedo at (562) 951-4561 for questions on Accounting process.

THE CALIFORNIA STATE UNIVERSITY <u>CONTINUING EDUCATION</u> REVENUE FUND (1) 2019/20 Debt Service (2)

| | Debt Service 11/1/2019 Payment Including Capitalized Interest and/or CP Redemption (3) | 11/1/2019 Capitalized Interest CP Redemption (4) | Total Net Transfer Amount due on October 1, 2019 (5)(6) | Debt Service 5/1/2020 Payment Including Capitalized Interest and/or CP Redemption (7) | 5/1/2020 Capitalized Interest and/or CP Redemption (4) | Total Net Transfer Amount due on April 1, 2020 (5)(6) |
|------------------|--|---|---|--|---|---|
| Bakersfield | _ | - | - | - | _ | - |
| Channel Islands | - | - | - | - | - | - |
| Chico | - | - | - | - | - | - |
| Dominguez Hills | - | - | - | - | - | - |
| East Bay | - | - | - | - | - | - |
| Fresno | - | - | - | - | - | - |
| Fullerton | - | - | - | - | - | - |
| Humboldt | - | - | - | - | - | - |
| Long Beach | 630,125.00 | - | 630,125.00 | 338,000.00 | - | 338,000.00 |
| Los Angeles | - | - | - | - | - | - |
| Maritime Academy | - | - | - | - | - | - |
| Monterey Bay | - | - | - | - | - | - |
| Northridge | - | - | - | - | - | - |
| Pomona | - | - | - | - | - | - |
| Sacramento | - | - | - | - | - | - |
| San Bernardino | 1,097,250.00 | (1,097,250.00) | - | 1,097,250.00 | (59,870.39) | 1,037,379.61 |
| San Diego | 262,925.00 | - | 262,925.00 | 83,550.00 | - | 83,550.00 |
| San Francisco | - | - | - | - | - | - |
| San Jose | - | - | - | - | - | - |
| San Luis Obispo | - | - | - | - | - | - |
| San Marcos | - | - | - | - | - | - |
| Sonoma | - | - | - | - | - | - |
| Stanislaus | - | - | - | - | - | - |
| Total | 1,990,300.00 | (1,097,250.00) | 893,050.00 | 1,518,800.00 | (59,870.39) | 1,458,929.61 |

(1) Please contact Angelique Sutanto at (562) 951-4565 or Rosa Renaud at (562) 951-4566 for questions on your program.

(2) Please see FS 2019-01 Attachment 20 for Other Direct Costs.

(3) Consist of both principal and interest payments.

(4) Payment comes from bond proceeds and CP Redemption/SMIF Earnings, which offset debt service when applicable.

(5) Debt service charges will be passed down to campuses through a semi-annual Cash Posting Order (CPO) on October 1 and April 1. The charges

should initially pass through the State University Trust (0948) and then allocated to the appropriate program and State/CSU fund.

(6) Please contact Dagoberto Escobedo at (562) 951-4561 for questions on Accounting process.

(7) Consist of interest payments only.

THE CALIFORNIA STATE UNIVERSITY <u>CONTINUING EDUCATION</u> REVENUE FUND (1) 2019/20 Centrally Paid <u>Direct</u> Program Costs (2)

| | Estimated State Treasurer's Bond Services | Rating Agency Surveillance Fees | 2019/20 Total Direct Cost Allocation | Net Semi-Annual Transfer Amount (3)(4) |
|------------------|--|--|---|---|
| Bakersfield | - | - | _ | - |
| Channel Islands | - | - | - | - |
| Chico | - | - | - | - |
| Dominguez Hills | - | - | - | - |
| East Bay | - | - | - | - |
| Fresno | - | - | - | - |
| Fullerton | - | - | - | - |
| Humboldt | - | - | - | - |
| Long Beach | 1,083.66 | 290.00 | 1,373.66 | 686.83 |
| Los Angeles | - | - | - | - |
| Maritime Academy | - | - | - | - |
| Monterey Bay | - | - | - | - |
| Northridge | - | - | - | - |
| Pomona | - | - | - | - |
| Sacramento | - | - | - | - |
| San Bernardino | 579.52 | 290.00 | 869.52 | 434.76 |
| San Diego | 313.22 | 290.00 | 603.22 | 301.61 |
| San Francisco | - | - | - | - |
| San Jose | - | - | - | - |
| San Luis Obispo | - | - | - | - |
| San Marcos | - | - | - | - |
| Sonoma | - | - | - | - |
| Stanislaus | - | - | - | - |
| Total | 1,976.40 | 870.00 | 2,846.40 | 1,423.20 |
| CSU Fund | 441 | 441 | | |

CAMPUS ENTRIES (FIRMS):

DEBIT OBJECT CODE CREDIT OBJECT CODE

| 660014 | 613001 |
|--------|--------|
| 101100 | 101100 |

CHANCELLORS OFFICE ENTRIES (FIRMS):

| DEBIT OBJECT CODE | 101100 | 101100 | |
|--------------------|--------|--------|--|
| CREDIT OBJECT CODE | 660014 | 613001 | |

(1) Please contact Angelique Sutanto at (562) 951-4565 or Rosa Renaud at (562) 951-4566 for questions on your program.

(2) Please see FS 2019-01 Attachment 19 for <u>Debt Service</u>.

(3) Direct costs charges will be passed down to campuses through a semi-annual Cash Posting Order (CPO) on October 1 and April 1. The charges should initially pass through the State University Trust (0948) and then allocated to the appropriate program and State/CSU fund.

(4) Please contact Dagoberto Escobedo at (562) 951-4561 for questions on Accounting process.

Auxiliary Organizations Debt Service Payments FY 2019-2020*

| • | | - | <u> </u> | Principal | Interest | Interest |
|----------------------------------|---|-------|------------------|-----------------------------------|---------------------|-----------------------------|
| Campus | Project | Туре | Series | 11/1/2019 | 11/1/2019 | 5/1/2020 |
| Channel Islands | Ref. of 2004B Rental Housing and Town Center (Taxable Portion) | Lease | 2007-В | | 117,419.61 | 117,411.14 |
| Channel Islands | Ref. of Series 2005A/BAN Pay-Off | Lease | 2013-A | 175,000.00 | 42,500.00 | 38,125.00 |
| Channel Islands | Ref. of Series 2005A/BAN Pay-Off | Lease | 2014-A | | 90,875.00 | 90,875.00 |
| Channel Islands | Ref. of 2007A/CRef. of 2001 East Campus Community Infrastructure | Lease | 2017-C | 1,225,000.00 | 728,703.85 | 704,196.15 |
| Channel Islands Total | | 1 | | 1,400,000.00 | 979,498.46 | 950,607.29 |
| Chico | Research Foundation Auxiliary Organization Bonds, Series 2003 Current Refunding | Loan | 2014-A | 105,000.00 | 52,375.00 | 49,750.00 |
| Chico Total | | 1 | 1 | 105,000.00 | 52,375.00 | 49,750.00 |
| East Bay | East Bay Foundation 1998 Bond Refunding | Loan | 2013-A | 245,000.00 | 40,675.00 | 34,650.00 |
| East Bay Total | | 1 | | 245,000.00 | 40,675.00 | 34,650.00 |
| Fresno | California State University, Fresno Association, Inc., Auxiliary Organization Refunding Revenue Bonds (Student Residence Project), Series 2001 | Loan | 2011-A | 450,000.00 | 74,518.75 | 63,818.75 |
| Fresno | Refunding of SRB 2005A/Ref. of Fresno Aux Event Center Senior/Subordinate 2002 Bonds | Lease | 2015-A | 1,965,000.00 | 953,440.06 | 911,234.94 |
| Fresno Total | | | | 2,415,000.00 | 1,027,958.81 | 975,053.69 |
| Fullerton | Auxiliary Services Corp. 2000A Ref. | Loan | 2010-A | 615,000.00 | 243,637.50 | 229,212.50 |
| Fullerton | Auxiliary Services Corp. 2000B Ref. | Loan | 2010-A | 350,000.00 | 138,437.50 | 130,237.50 |
| Fullerton | ASC Irvine Campus Property Acquisition | Loan | 2014-A | 490,000.00 | 595,875.00 | 583,625.00 |
| Fullerton | Auxiliary Services CorpWestern State University College of Law Acquisition | Loan | 2015-A | 215,000.00 | 275,031.25 | 270,456.25 |
| Fullerton | Refunding of SRB 2008A/Auxliary Services Corporation - University Police Building | Lease | 2016-A | 140,000.00 | 110,050.00 | 106,550.00 |
| Fullerton Total | | 1 | 1 1 | 1,810,000.00 | 1,363,031.25 | 1,320,081.25 |
| | | | | | | |
| Long Beach | Refunding of SRB 2008A/Forty Niner Shops, Inc Outpost Food Services Replacement Bldg. | Loan | 2016-A | 90,000.00 | 71,575.00 | 69,325.00 |
| Long Beach | Refunding of SRB 2008A/Foundation Brooks College Acq. & Office Building Refinancing | Loan | 2016-A | 370,000.00 | 181,875.00 | 172,625.00 |
| C | Refunding of SRB 2009A/Long Beach Foundation - CSU Long Beach Residential Learning | | | , | , | · · · |
| Long Beach | College Renovation | Loan | 2016-A | 455,000.00 | 264,750.00 | 253,375.00 |
| Long Beach | SRB 18A - Refunding of SRB 08A - Long Beach Fdtn 1998A Curr Refdg | Loan | 2018-A | 195,000.00 | 94,150.00 | 90,250.00 |
| Long Beach | SRB 18A - Refunding of SRB 08A - Long Beach Fdtn 1998B Curr Refdg | Loan | 2018-A | 65,000.00 | 31,800.00 | 30,500.00 |
| Long Beach Total | | | 202071 | 1,175,000.00 | 644,150.00 | 616,075.00 |
| Los Angeles | Auxiliary Services, Inc. Commercial Loan Refinancing | Loan | 2015-A | 95,000.00 | 30,468.75 | 28,443.75 |
| Los Angeles | Refunding of SRB 2005A/Refunding of Los Angeles UAS 2001 Bonds | Lease | 2015-A | 950,000.00 | 379,507.70 | 359,129.80 |
| Los Angeles | UAS Rongxiang Xu Bioscience Innovation Ctr (Taxable) | Loan | 2013 A | 85,000.00 | 90,528.43 | 89,487.18 |
| Los Angeles Total | | Louin | 2010 0 | 1,130,000.00 | 500,504.88 | 477,060.73 |
| Monterey Bay | Ref. of Series 2003A/Auxiliary Student Housing Renovation (140 beds) | Lease | 2011-A | 195,000.00 | 33,250.00 | 28,375.00 |
| Monterey Bay | Ref. of Series 2003A/Auxiliary Student Housing Renovation (140 beds) | Lease | 2011-A 2012-A | 0.00 | 65,100.00 | 65,100.00 |
| Monterey Bay | Ref. of Series 2003A/New Foundation Student Housing (708 beds) | Lease | 2012-A 2011-A | 1,160,000.00 | 198,000.00 | 169,000.00 |
| Monterey Bay | Ref. of Series 2003A/New Foundation Student Housing (708 beds) | Lease | 2011-A 2012-A | 0.00 | 444,350.00 | 444,350.00 |
| Monterey Bay | Refunding of SRB 2005C/Refunding of Foundation Series 1998 | Lease | 2012-A 2015-A | 540,000.00 | 74,375.00 | 60,875.00 |
| Monterey Bay | Refunding of SRB 2005C/Refunding of Foundation Series 1999 | Lease | 2015-A | 290,000.00 | 40,375.00 | 33,125.00 |
| Monterey Bay | Refunding of SRB 2005C/Refunding of Foundation Series 2001 | Lease | 2015-A | 160,000.00 | 243,660.90 | 239,657.85 |
| | Promontory Student Housing Acquisition | Lease | 2013-A 2017-A | 995,000.00 | 1,453,275.00 | 1,428,400.00 |
| Monterey Bay | Promotiony student housing Acquisition | Lease | 2017-A | | | |
| Monterey Bay Total Northridge | University Corp Satellited Student Union Food Service Renovation | Loan | 2010-A | 3,340,000.00 280,000.00 | 2,552,385.90 | 2,468,882.85 0.00 |
| • | Ref. of Series 2003A/Sierra Center (Auxiliary) Food Services Facility | Loan | 2010-A 2011-A | - | 6,850.00 | |
| Northridge | | Lease | | 200,000.00 | 34,125.00 | 29,125.00 |
| Northridge | Ref. of Series 2003A/Sierra Center (Auxiliary) Food Services Facility | Lease | 2012-A | 0.00 | 66,225.00 | 66,225.00 |
| Northridge | The University Corp9324 Reseda Blvd. Building Acquisition | Loan | 2015-A | 55,000.00 | 69,662.50 | 68,487.50 |
| Northridge | Ref. of 2007A/University Corporation, Bookstore Series 1996 Refunding (a portion) | Lease | 2017-A | 215,000.00 | 43,625.00 | 38,250.00 |
| Northridge | SRB 18A - Refunding of SRB 08A - Northridge Univ Corp 96 Curr Refdg | Loan | 2018-A | 160,000.00 | 32,325.00 | 29,125.00 |
| Northridge Total | Def. of Series 2005A (Foundation University Village Desce UV (474 hads 9 marking) | 1.0 | 2012 4 | 910,000.00 | 252,812.50 | 231,212.50 |
| Pomona | Ref. of Series 2005A/Foundation University Village Phase III (474 beds & parking) | Lease | 2013-A | 765,000.00 | 183,500.00 | 164,375.00 |
| Pomona | Ref. of Series 2005A/Foundation University Village Phase III (474 beds & parking) Ref. of 2007A/Cal Poly Pomona Foundation, Center Training, Tech. & Incub., Series 2000 | Lease | 2014-A | | 302,750.00 | 302,750.00 |
| Pomona | Refunding | Lease | 2017-A | 225,000.00 | 38,625.00 | 33,000.00 |
| Pomona Total | | | | 00 000 000 | 524 875 00 | 500 125 00 |

| Po | m | 0 | าล | To | tal | |
|----|---|---|----|----|-----|--|
| | | | | | | |

Auxiliary Organizations Debt Service Payments FY 2019-2020*

| | | | | Principal | Interest | Interest |
|-----------------------|--|-------|------------------|-------------------|-------------------|---------------|
| Campus | Project | Туре | Series | 11/1/2019 | 11/1/2019 | 5/1/2020 |
| Sacramento | University Enterprises Bookstore (Taxable Portion) | Lease | 2007-В | 465,000.00 | 140,213.90 | 127,544.44 |
| Sacramento | Ref. of Series 2003A/Capital Public Radio Station Facility | Lease | 2011-A | 120,000.00 | 20,750.00 | 17,750.00 |
| Sacramento | Ref. of Series 2003A/Capital Public Radio Station Facility | Loan | 2012-A | 0.00 | 40,000.00 | 40,000.00 |
| Sacramento | University Enterprises, Inc. – Folsom Hall Refinancing Project | Lease | 2011-A | 540,000.00 | 570,499.93 | 557,675.07 |
| Sacramento | Refunding of Sacramento UEI 2005A Bonds | Loan | 2015-A | 575,000.00 | 257,416.24 | 243,040.01 |
| Sacramento | Refunding of SRB 2007A/Sacramento Bookstore Project (Tax-Exempt portion) | Lease | 2015-A | 30,000.00 | 204,169.49 | 203,418.01 |
| Sacramento Total | | | | 1,730,000.00 | 1,233,049.56 | 1,189,427.53 |
| San Diego | Aztec Shops Ltd. Series 2000 Ref. | Loan | 2010-A | 770,000.00 | 335,650.00 | 317,700.00 |
| San Diego | Aztec Shops Ltd., Student Housing Refunding, Series 1998 | Loan | 2010-A | 270,000.00 | 94,525.00 | 88,175.00 |
| San Diego | Aztec Shops Ltd. Albert's College Apartment Acquisition - Part 1 | Loan | 2010-A | 630,000.00 | 48,525.00 | 33,225.00 |
| San Diego | Research Foundation, Office Building Refunding, Series 1999 | Loan | 2010-A | 455,000.00 | 48,612.50 | 37,587.50 |
| San Diego | Aztec Shops Ltd. Albert's College Apartment Acquisition - Part 2 | Loan | 2010-В | 0.00 | 591,624.53 | 591,618.42 |
| San Diego | Aztec Shops Ltd. Insured Student Residence Revenue Bonds Series 2001 - Tax Exempt | Loan | 2012-A | 355,000.00 | 123,250.00 | 116,150.00 |
| San Diego | SDSU Foundation Auxiliary Organization Insured Revenue Bonds Series 2002A - Tax Exempt | Loan | 2012-A | 135,000.00 | 222,837.50 | 220,137.50 |
| San Diego | SDSU Foundation Auxiliary Organization Insured Revenue Bonds Series 2002A - Taxable | Loan | 2012 A | 120,000.00 | 144,761.49 | 143,076.38 |
| San Diego | SDSU Foundation Auxiliary Organization Insured Revenue Bonds Series 2002A - Taxable | Loan | 2012-B | 295,000.00 | 144,618.60 | 140,496.32 |
| San Diego | Ref. of Series 2005A/Foundation Bioscience Center | Lease | 2012-D | 210,000.00 | 51,000.00 | 45,750.00 |
| San Diego | Ref. of Series 2005A/Foundation Bioscience Center | Lease | 2013-A 2014-A | 210,000.00 | 84,000.00 | 84,000.00 |
| San Diego | San Deigo Aztec Shops, Ltd University Towers Renovation | Loan | 2014-A | 170,000.00 | 207,500.00 | 203,250.00 |
| San Diego | San Diego Aztec Shops, Ltd College West Apartments Acquisition Project | Loan | 2014-A | 60,000.00 | 71,000.00 | 69,500.00 |
| San Diego Total | sun biego Aztee shops, Ett. Conege West Apartments Acquisition Project | Louin | 2014 A | 3,470,000.00 | 2,167,904.62 | 2,090,666.12 |
| San Luis Obispo | Refunding of SRB 2009A/Cal Poly Corporation - The Technology Park Pilot Building | Loan | 2016-A | 80,000.00 | 50,925.00 | 48,925.00 |
| San Luis Obispo | Vista Grande Replacement Building | Loan | 2010-A | 345,000.00 | 583,275.00 | 576,375.00 |
| San Luis Obispo Total | | LUan | 2010-A | 425,000.00 | 634,200.00 | 625,300.00 |
| San Marcos | Ref. of Series 2005A/Student Housing Refinancing (475 beds) | Lease | 2013-A | 865,000.00 | 207,125.00 | 185,500.00 |
| San Marcos | Ref. of Series 2005A/Student Housing Refinancing (475 beds) | Lease | 2013-A 2014-A | 803,000.00 | 208,500.00 | 208,500.00 |
| San Marcos | Extended Learning Building and Parking Structure (ELB/TE Portions) | Loan | 2014 A | 700,000.00 | 1,182,000.00 | 1,168,000.00 |
| San Marcos | Extended Learning Building and Parking Structure (Pkg/TE Portions) | Loan | 2018-A 2018-A | 75,000.00 | 90,000.00 | 88,500.00 |
| San Marcos | Extended Learning Building and Parking Structure (ELB/Taxable Portions) | Loan | 2018-A 2018-B | 15,000.00 | 13,829.55 | 13,645.80 |
| 5411 1141 (05 | Extended Learning Building and Parking Structure (Pkg/Taxable Portions) | Loan | 2018 B | 60,000.00 | 46,731.68 | 45,996.68 |
| San Marcos Total | | Loan | 2010-D | 1,715,000.00 | 1,748,186.23 | 1,710,142.48 |
| Stanislaus | Refunding of SRB 2008A/Auxiliary and Business Services University Bookstore | Lease | 2016-A | 110,000.00 | 87,400.00 | 84,650.00 |
| Stanislaus | SRB 18A - Refunding of SRB 08A - Stanislaus Fdtn 1995 COPs Curr Refdg | Loan | 2010-A 2018-A | 280,000.00 | 28,850.00 | 23,250.00 |
| Stanislaus Total | SND 197 - Refutituing of SND 00A - Statisticus Futit 1999 COF's Curl Refug | Louin | 2010-A | 390,000.00 | 116,250.00 | 107,900.00 |
| | Grand Total | | | 21,250,000.00 | 13,837,857.21 | 13,346,934.44 |
| | CSU FUND | | | 537 | 537 | 537 |
| | Sub-Code Debit: | LEASE | | | | 671000 |
| | Acct. Control Credit: | | | | | 101100 |

| Sub-Code Debit: LEASE | 101 | 01100 |
|-----------------------------|-----|-------|
| Acct. Control Credit: LEASE | 571 | 1000 |

| *Please use the following accounts to book the Auxiliary Loan Payments | | | | |
|--|--|------|--|--------|
| - | Campus Journal Entry Required (FIRMS): | | | |
| | Sub-Code Debit: | LOAN | | 250002 |
| | Acct. Control Credit: | LOAN | | 101100 |

| Chancellor's office Journal Entry Required (FIRMS): |
|---|
| |

| Acct. Control Credit: LOAN 508091 | | |
|-----------------------------------|----------------------------|--------|
| | Acct. Control Credit: LOAN | 508091 |