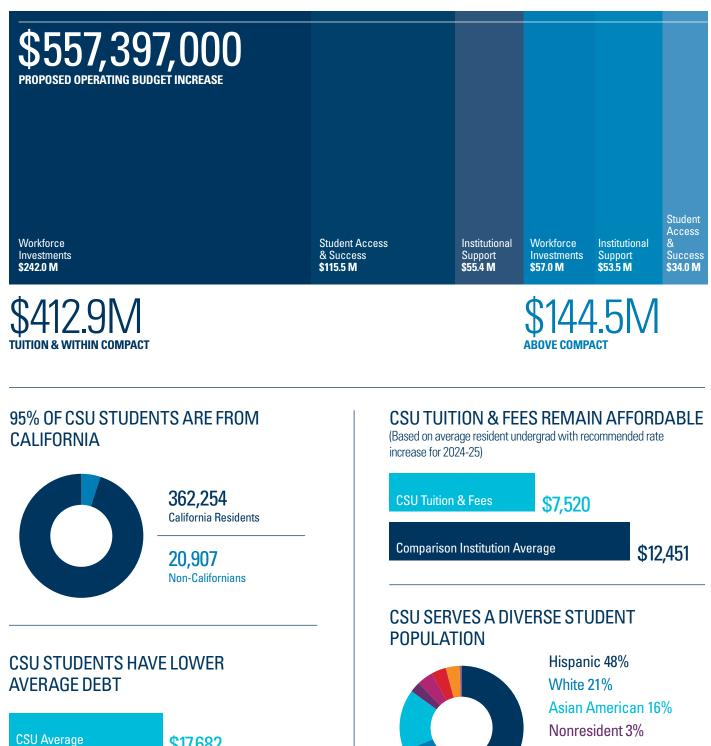
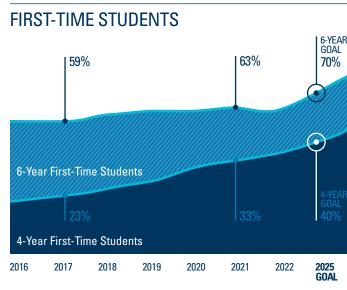
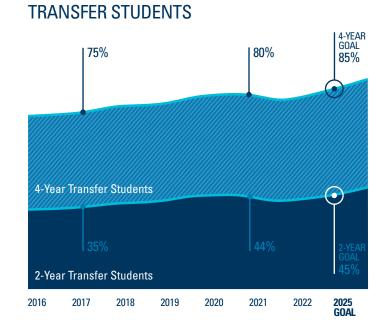
# 2024-25 PROPOSED INCREASE



#### CSU IS MAKING PROGRESS ON GRADUATION **RATE GOALS BY 2025**





#### THE CSU IS REDEFINING SUCCESS FOR CALIFORNIA

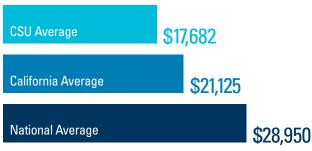


Opportunity for learners of

all ages and stages



**AFFORDABILITY** High-quality degrees within financial reach





Total Enrollment: 457,992

Two or More Races 4% African American 4% Unknown 3.5% Pacific Islander 0.3% American Indian 0.2%



#### 82% OF ALL CSU STUDENTS RECEIVED FINANCIAL AID

#### 60% **OF ALL CSU UNDERGRADUATES** PAID \$0 TUITION

**CSU EMPLOYS NEARLY** 56,000 FACULTY & STAFF

## 53%

**OF UNDERGRADUATES** ARE FROM HISTORICALLY **UNDERREPRESENTED** MINORITIES

### CSU AWARDS 125,400 ADDITIONAL BACHELOR'S

**DEGREES AS A RESULT OF GRAD INITIATIVE** 



**SUPPORT** Commitment to belonging well-being and care



EQUITY A data-informed focus on inclusive excellence



Achievement and upward mobility for 4 million globa alumni and counting