

High School Counselors Conference

September 2023





Welcome

- Why Choose the CSU
- Path to the CSU: Admission Update
- Support & Resources
- CSU Tuition & Financial Aid
- Stay Connected





We Are Stronger, Together

- 94% freshman acceptance rate
- More than 47% first in their family to earn a bachelor's degree
- 95% of undergraduates are from California





Investing in the Future

- 81% of students receive financial aid
- 60% of undergraduates cover tuition through non-loan aid
- More than 50% of undergraduates leave with no loan debt



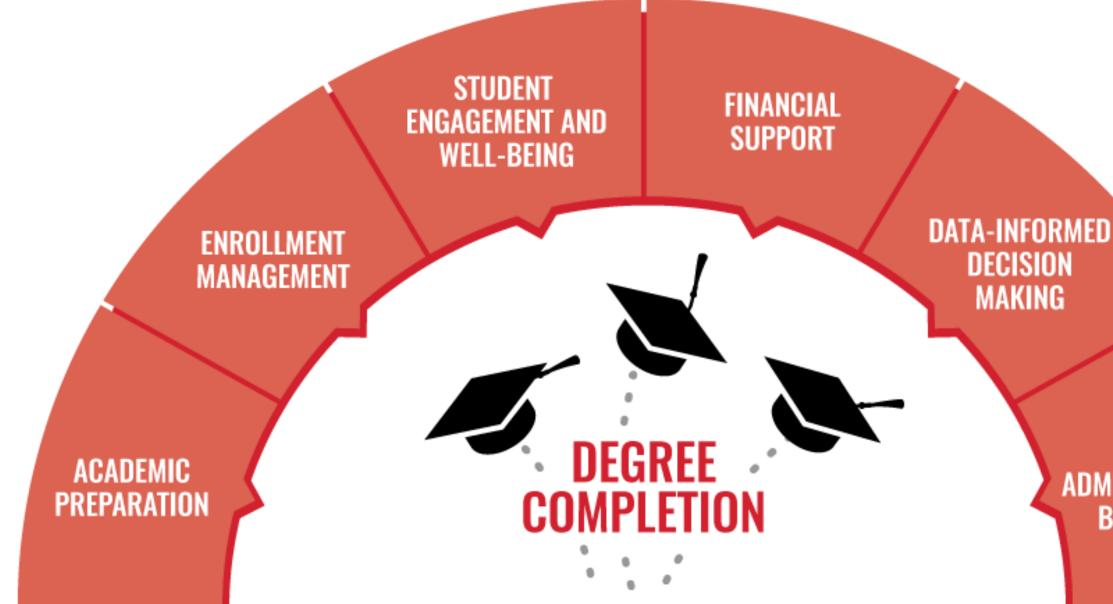


Leading in Social Mobility

- Money Magazine's "Best Public Colleges in America"
- Washington Monthly's "Best Bang for the Buck"
- CollegeNET's "Social Mobility Index



Graduation Initiative 2025 Priorities





ADMINISTRATIVE BARRIERS



Centering Equity

Workgroup charge: To examine what is critical and essential for the CSU to become a national leader in advancing Black student success.

The California State University

ADVANCING BLACK STUDENT SUCCESS AND ELEVATING BLACK EXCELLENCE IN THE CSU **A CALL TO ACTION**

> THE CHANCELLOR'S STRATEGIC WORKGROUP BLACK STUDENT SUCCESS REPORT



Offering Hands-On Learning

- Wide range of research centers and institutes
- Areas include:
 - Agriculture
 - Desert
 - STEM
 - Biotechnology
 - Water Management and more



CSU The California State University OFFICE OF THE CHANCELLOR

Expanding Perspectives

A U S T R A L I A C A N A D A C H I L E C H I N A D E N M A R K F R A N C E G E R M A N Y GHANA ISRAEL ITALY JAPAN M E X I C O S O U T H A F R I C A SOUTH KOREA SPAIN SWEDEN TAIWAN UNITED KINGDOM





Fostering Connections

- Student government, clubs and sports
- Identity and culturally based centers
- Student well-being focus



We Are California's State University

Four Million Proud and Counting

"This is truly my original launch pad. Cal Poly is the reason that I've been able to do some amazing things." Victor Glover, Artemis II Pilot Class of 1999





Dr. Mildred García 11th Chancellor of the CSU





Admission Update for Fall 2024



Fall 2024 Freshmen Eligibility

Test FREE Admissions

- High school graduate or equivalent
- Complete the 15-unit "a-g" college preparatory courses
- Earn qualifying "a-g" grade point average (GPA)
 - CA Residents: 2.5 or greater
 - Between 2.0 & 2.49 may be evaluated based on supplemental factors

Area	Subject	Years
а.	History and Social Science	2
b.	English	4
С.	Mathematics	3
d.	Laboratory Science	2
е.	Language Other Than English	2
f.	Visual and Performing Arts	1
g.	College Preparatory Elective or	1
	an additional course from a-f	
Tota	al Required Courses	15

Multi-Factor Admission Score

Primary Factors

- GPA in all completed a-g courses (courses after 9th grade 11th grade)
- GPA and courses taken in subjects relevant to selected major
- Number of academic courses beyond the minimum a-g requirements

Secondary Factors

- Location of high school and educational opportunities available (free & • reduced lunch, CCPI, Other)
- Student attributes: First generation, Low income, Foster youth, Military service
- Activities/Engagement outside of school: Extracurricular activities, ٠ Work/Volunteer experience, Leadership roles



Increasing Access

Impaction Updates

- 16 universities have no impaction or program impaction only
- Discontinued impaction: Fresno, Northridge, Sacramento, San Bernardino, San Marcos, & Sonoma





Key Dates

- October 1: Fall 2024 Application Opens at 6 a.m.
 - Up to Four Fee Waivers
- November 30: Priority Application Deadline for impacted campuses



Academic Preparation

Students are strongly encouraged to enroll in:

- English course for senior year
- Year-long mathematics or quantitative, scientific or data literacy course
- CSUStudentSuccess.org



Resources

- Summer Algebra Institute
- Supportive Pathways for First-Year Students
- CaliforniaColleges.edu
 - Official CA planner for high schools
 - Financial aid tools and calculator





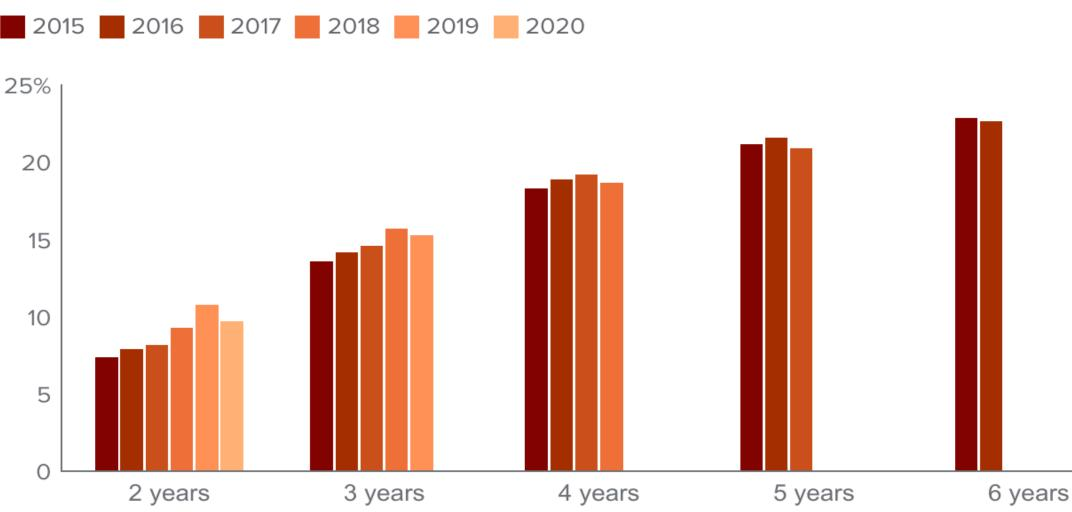
Transfer Success Pathway Program: CSU Dual Admission

Calstate.edu/transfersucccess



PPIC - Transfer Rates

Share of transfer-intending students who transfer by CCC entering cohort



Source: https://www.ppic.org/publication/strengthening-californias-transfer-pathway/



Transfer Success Pathway

- Eligible: First-time freshman entering a community college
 - Not CSU eligible
 - Not able to attend due to financial or personal
- Agreement with one CSU campus required



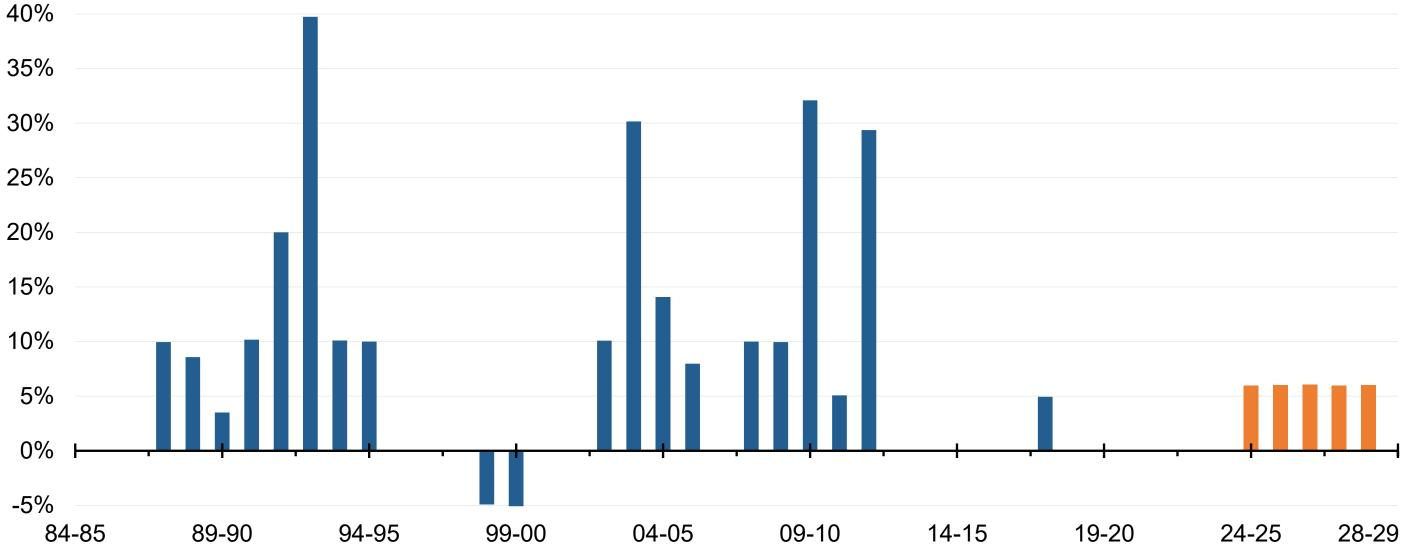


CSU Tuition & Financial Aid









Multi-Year Tuition Plan

ACADEMIC YEAR									
	2024-25	2025-26	2026-27	2027-28	2028-29				
Undergraduate (6.1+ units)	\$6,084	\$6,450	\$6,838	\$7,248	\$7,682				
Undergraduate (0-6 units)	\$3,528	\$3,738	\$3,962	\$4,200	\$4,452				
Credential (6.1+ units)	\$7,062	\$7,488	\$7,938	\$8,414	\$8,918				
Credential (0-6 units)	\$4,098	\$4,344	\$4,604	\$4,880	\$5,172				
Graduate (6.1+ units)	\$7,608	\$8,064	\$8,548	\$9,060	\$9,604				
Graduate (0-6 units)	\$4,416	\$4,680	\$4,960	\$5,258	\$5,574				





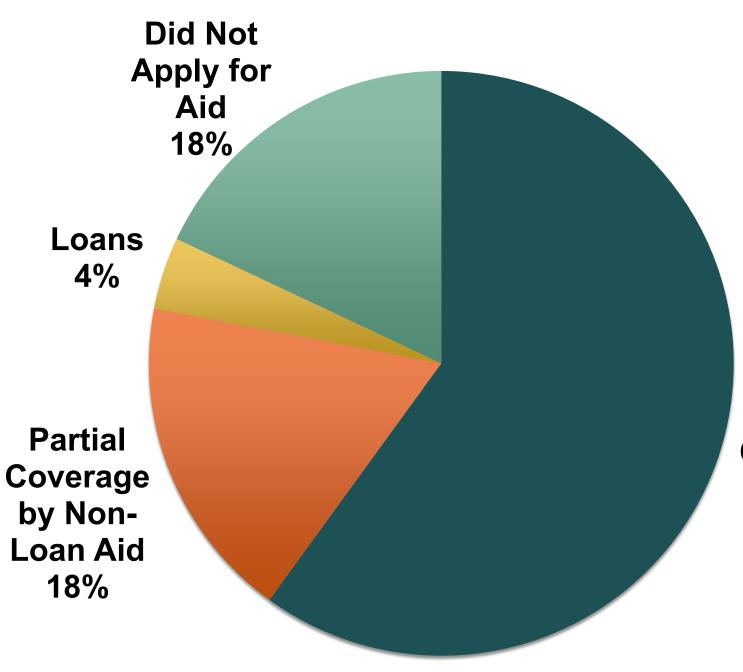
- Increased funding for State University Grant program
- Academic and student services support
- Basic needs and mental health services
- Title IX implementation and ongoing costs
- Infrastructure, including new facilities and ongoing maintenance
- Compensation to attract and retain outstanding faculty and staff

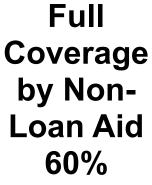
itenance and staff



How Undergraduate Tuition is Paid

All Students Charged Tuition







Campus	2021-22	2022-23	Change	% Change
University of Connecticut (Storrs, CT)	\$18,524	\$19,434	\$910	4.9%
Rutgers University (New Brunswick, NJ)	15,804	16,263	459	2.9%
Wayne State University (Detroit, MI)	15,297	15,883	586	3.8%
Illinois State University (Normal, IL)	15,319	15,733	414	2.7%
George Mason University (Fairfax, VA)	13,116	13,402	286	2.2%
University of Maryland, Baltimore County	12,280	12,606	326	2.7%
Comparison Average	\$12,249	\$12,451	\$202	1.6%
University of Colorado at Denver	11,580	11,800	220	1.9%
Arizona State University at Tempe	11,348	11,618	270	2.4%
University of Texas at Arlington	11,314	11,314	0	0.0%
State University of New York at Albany	10,468	10,468	0	0.0%
Cleveland State University	10,226	10,430	204	2.0%
Georgia State University at Atlanta	11,076	10,268	(808)	-7.3%
University of Wisconsin at Milwaukee	9,610	9,620	10	0.1%
North Carolina State University	9,131	9,128	(3)	0.0%
University of Nevada at Reno	8,637	8,797	160	1.9%
California State University	\$7,439	\$7,520	\$81	1.1%



ALCONO.

FAFSA Simplification 2024-25

- FAFSA will not be available until December 2023
 - More streamlined application process tax filers
- Student Aid Index (SAI) replaces Expected Family Contribution (EFC)
- Contributor(s) anyone who needs to provide information on the FAFSA
- FAFSA will rely on family's tax return information
- Students can no longer complete parent section
- Increased aid for single parents
- Priority filing deadline extended to April 2, 2024

ution (EFC) on the FAFSA



Paying for College

- Grants
- Scholarships
- Work Study
- Veterans' Aid
- Loans
- Californians For All Volunteer Program



Paying for College

- 1. Federal, State and Institutional Grants
 - Pell Grant
 - Supplemental Educational Opportunity Grant
 - Cal Grant
 - CSU State University Grant (SUG)
 - Educational Opportunity Grants
- 2. Scholarships
- **3**. Middle Class Scholarship 2.0
- 4. Federal Work Study
- 5. Federal Student Loans or DREAM Loans

Stay Connected

- Calstate.edu/Apply
 - Admission and Financial Aid
- CSU Newsletter Counselors.Calstate.edu
- Counselor Resources

(https://www.calstate.edu/attend/counselor-resources)

- CSU Counselor Conferences
- CSU Admission Handbook
- Cal State Apply Presentation





Thank You www.calstate.edu/apply

